

SuperKEKB MR LS1 Status

(Progress after the previous B2GM)



Tetsuya Kobayashi (KEK) (on behalf of SuperKEK Accelerator Group) B2GM 2023.6.5





VLS1 Status Introduction - Challenges and Countermeasures - LS1 Schedule Interaction Region (IR) @Tsukuba straight section Non Linear Collimator (NLC) @Oho straight section Other Works in MR **V**Sudden Beam Loss (SBL) **V**Summary

B2GM, June 5th 2023, T. Kobayashi

Contents





Challenges as a Luminosity Frontier Machine

- To improve the machine further to achieve the goal, however, various challenges as • follows should be solved:
 - 1) Severe beam-beam effect (vertical beam size blow-up)

 - Relaxed by the crab-waist collision scheme, but it still remains.
 - 2) Shorter beam lifetime than expected in the design phase.
 - The maximum bunch currents are limited by the balance between the lifetime and the injection power.
 - while the physical aperture is limited by the beam collimators.
 - 3) Lower bunch-current limit due to TMCI than expected.
 - the design values to suppress high background to Belle II.
 - 4) Low machine stability
 - Abnormal beam aborts, sometimes leading to the damage of collimators.

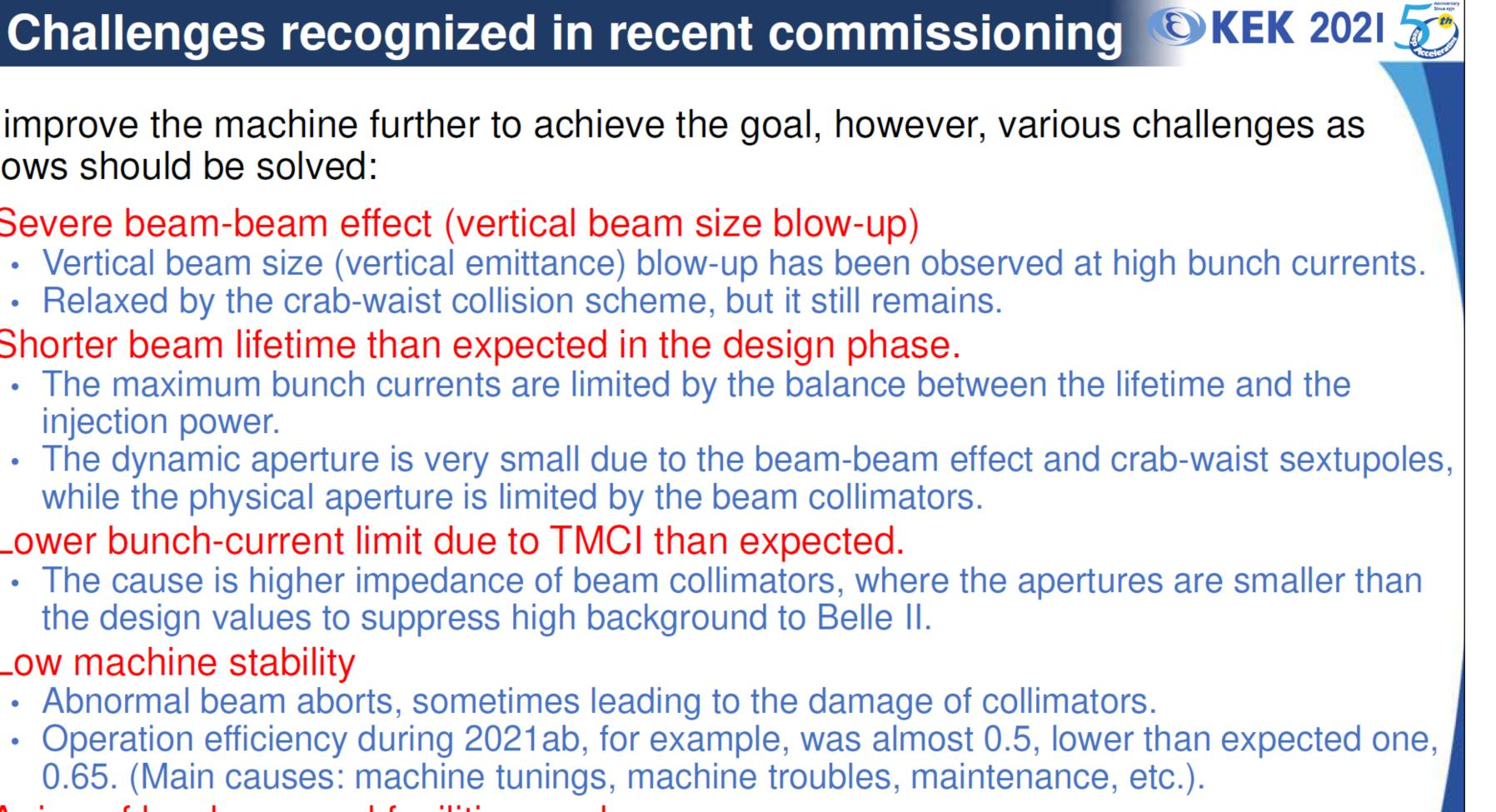
 - 0.65. (Main causes: machine tunings, machine troubles, maintenance, etc.).

5) Aging of hardware and facilities, and so on.

2021/9/2

+ 6) Low injection efficiency especially in HER.

shown in the previous B2GM by Shibata-san



Y. Suetsugu (2021.09.02)The 25th KEKB Accelerator Review Committee







KEKE

Countermeasures against Challenges

Planned countermeasures

Major countermeasures discussed so far. ۲

• See Appendix C for some details.

Aim	Possible	
 Increase injection power (efficiency) 	Linac upgrade to designed specification	
	Large physical aperture at electron inje	
(onloroy)	Linac upgrade beyond designed speci	
 Relax beam-beam effect Expand dynamic 	Utilizing rotatable sextuplole magnets	
	"Perfect matching"	
	QCS modification (Option#1): Move Q	
aperture	Larger scale QCS modification (Option	
 Suppress BG Expand physical aperture 	QCS cryostat front panel modification	
	Optimization of collimator location	
	Enlargemen of QCSR beam pipe (Opt	
Relax TMCI limit	"Non-linear collimator"	
 Improve stability 	Robust collimators (collimator head	
	Upgrade of beam abort system and los	
Anti-aging measures	Preparation of standby machines and	

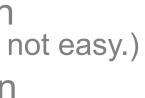
2021/9/2

shown in the previous B2GM by Shibata-san

	(E) KEK 20	
	Y. Suetsugu The 25 th KEKE	9.02) erator Review Com
countermeasures on ection point (HER) ification (LER) OC1RP to the far side of IP n #8) and additional shield to IP bello tion#3) d replacements) ss monitor system spares, repair of facilities, etc.		During LS1 Done before LS1 Under consideration (It was found that it is Under consideration During LS1 Done before LS1 Under consideration During LS1 During LS1 (Partial During LS1 (Partial During LS1 (Partial
	7	

B2GM, June 5th 2023, T. Kobayashi







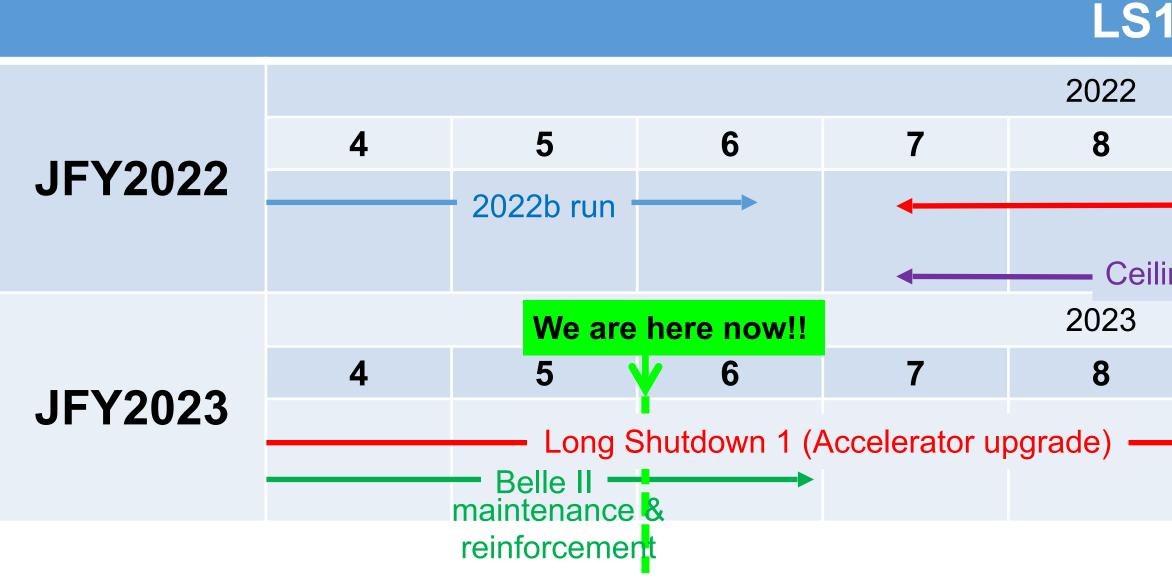


• LS1 : ~15 months from July 2022 to autumn 2023

- 2022b run stopped earlier than planned due to high electricity costs (22nd June), but LS1 major works began on 11th July as scheduled.
- **Beam operation will restart from December 2023.**

Major works during LS1 other than accelerator upgrade:

- **Belle II maintenance and reinforcement**
 - **Replacement of PXD and TOP MCP-PMTs, new IP beam pipes, and so on.**
 - IR works are required, including QCS extraction & reinstallation, disassembly & reinstallation of magnets, beam pipes, radiation shields, etc.
- Aseismic reinforcement of the ceiling at the laboratory buildings (Oho Lab. & Fuji Lab.)
 - It took about 5 months and it could be done only during long shutdown. •
 - During this work, we could not use ceiling crane required for NLC construction at Oho Lab.!!




B2GM, June 5th 2023, T. Kobayashi

Schedule



Ceiling aseismic reinforcing work



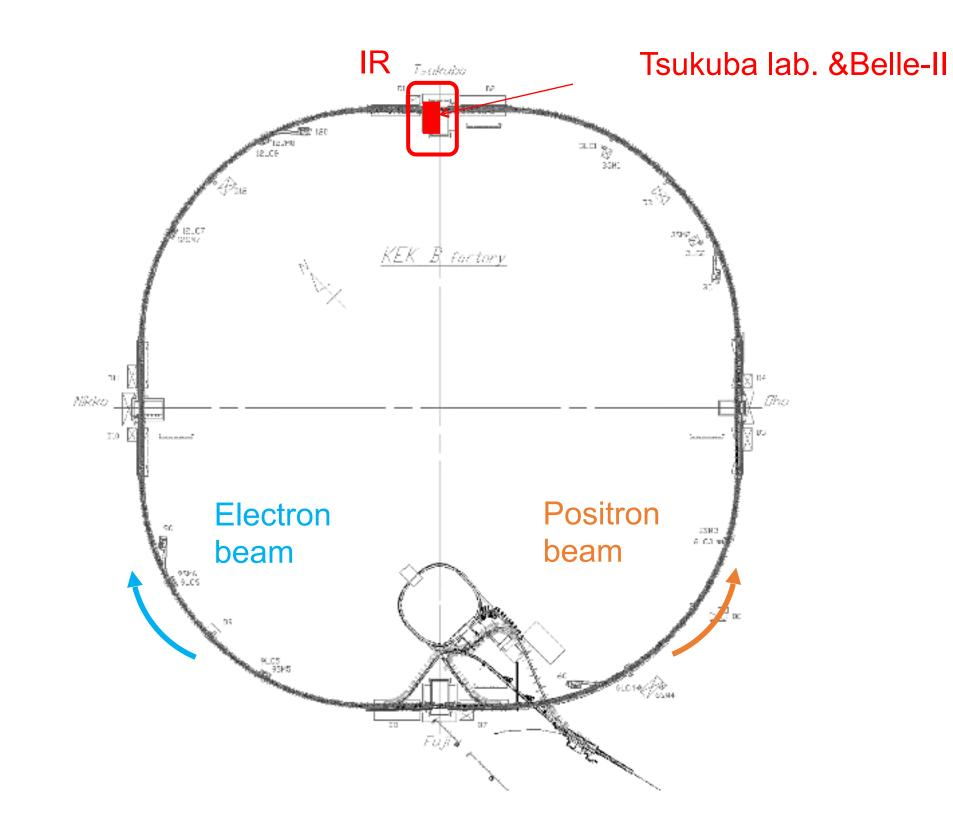
1	1 schedule						
					Pre	vious B2GM	
	9	10	11	12	1	<mark>√</mark> 2	
linc	g aseismic rei	nforcina work		own 1 (Accele Belle I	• •	e & reinforce	ment
	,	0				2 <mark>024</mark>	
	9	10	11	12	1	2	
					4	– 2024a run	
				2023c run			

r	-	
ŀ		
~	_	J



QCS @ Interaction Region (IR) (@Tsukuba Lab.)

QCS = final focusing superconducting magnet system for the interaction point



B2GM, June 5th 2023, T. Kobayashi




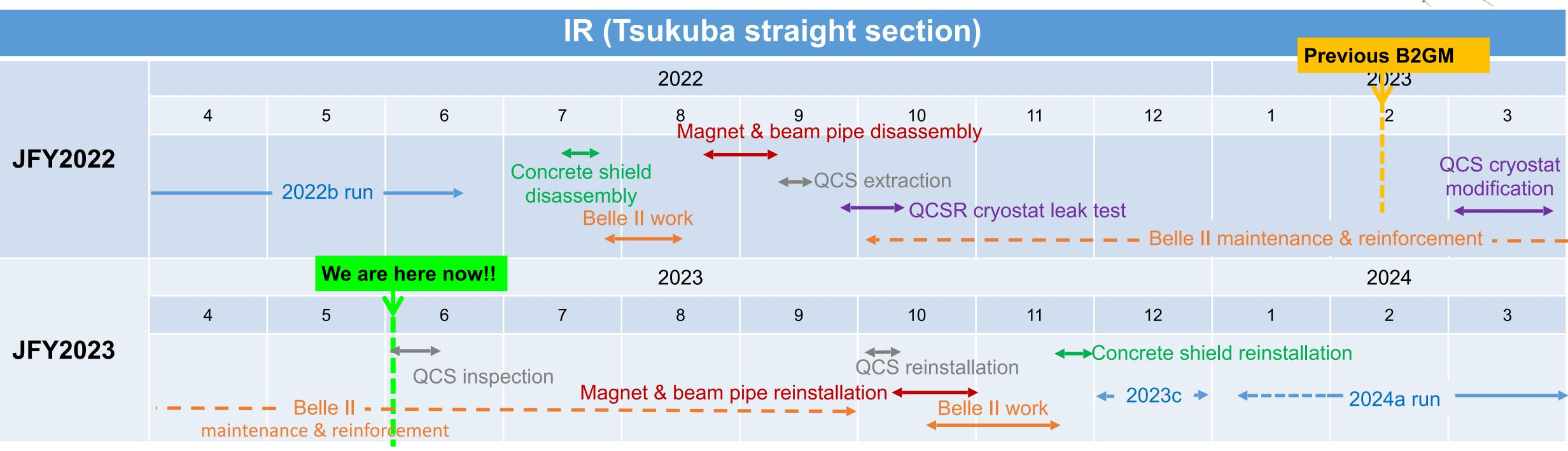


Interaction Region (IR) @Tsukuba Lab.

- Major work items in accelerator tunnel:
 - **Disassembly and reinstallation of concrete radiation shields**
 - **Belle II maintenance & reinforcement work**
 - Disassembly and reinstallation of magnets, beam pipes for QCS work
 - **QCS** extraction & reinstallation
 - **QCSR cryostat leak test**
 - QCSR cryostat vacuum leak repair Progressed works
 - **QCS cryostat modification**

from previous B2GM












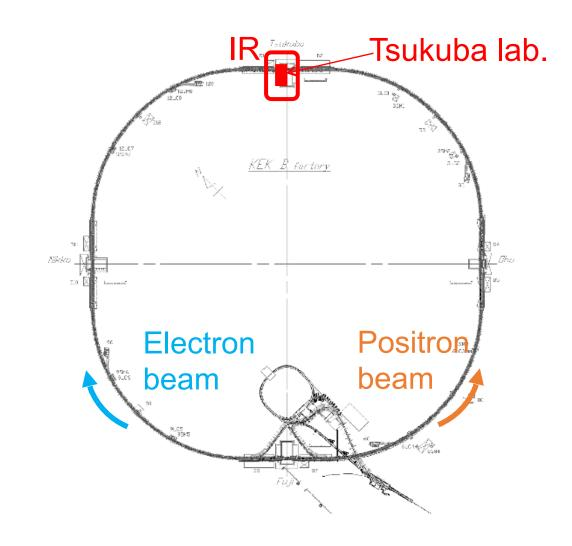
Disassembly of Concrete Radiation Shields @ Tsukuba Ex. Hall **Done July 2022**

- Concrete radiation shields disassembly Concrete radiation shields were temporarily removed for IR works.
 - They will be reinstalled in November 2023.
 - To suppress background noise of Belle II, 2 concrete shields will be replaced with new ones.
 - New shields will be delivered in March 2023.



Concrete shield disassembly work





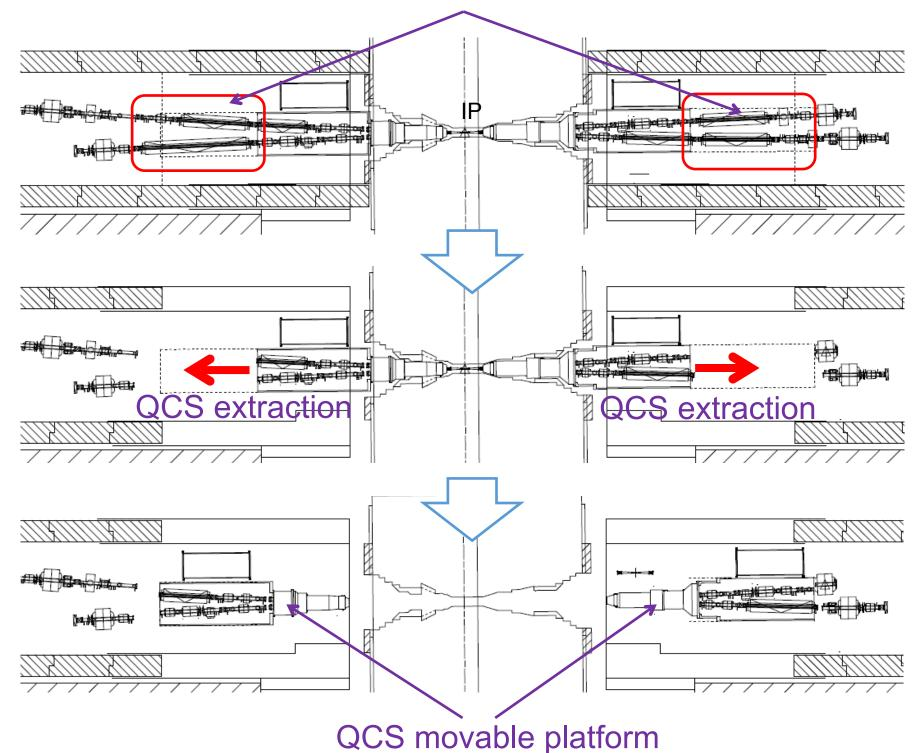


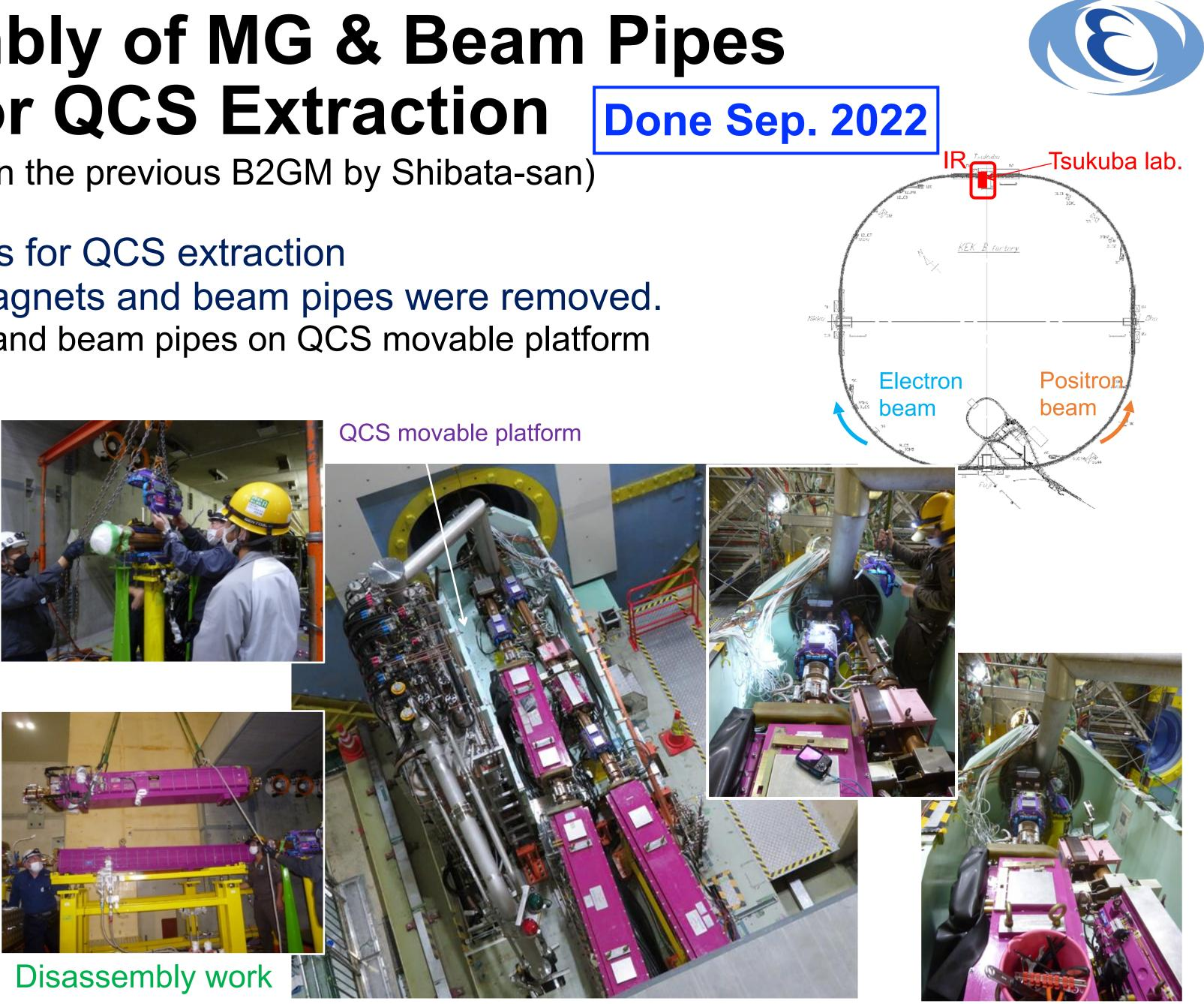


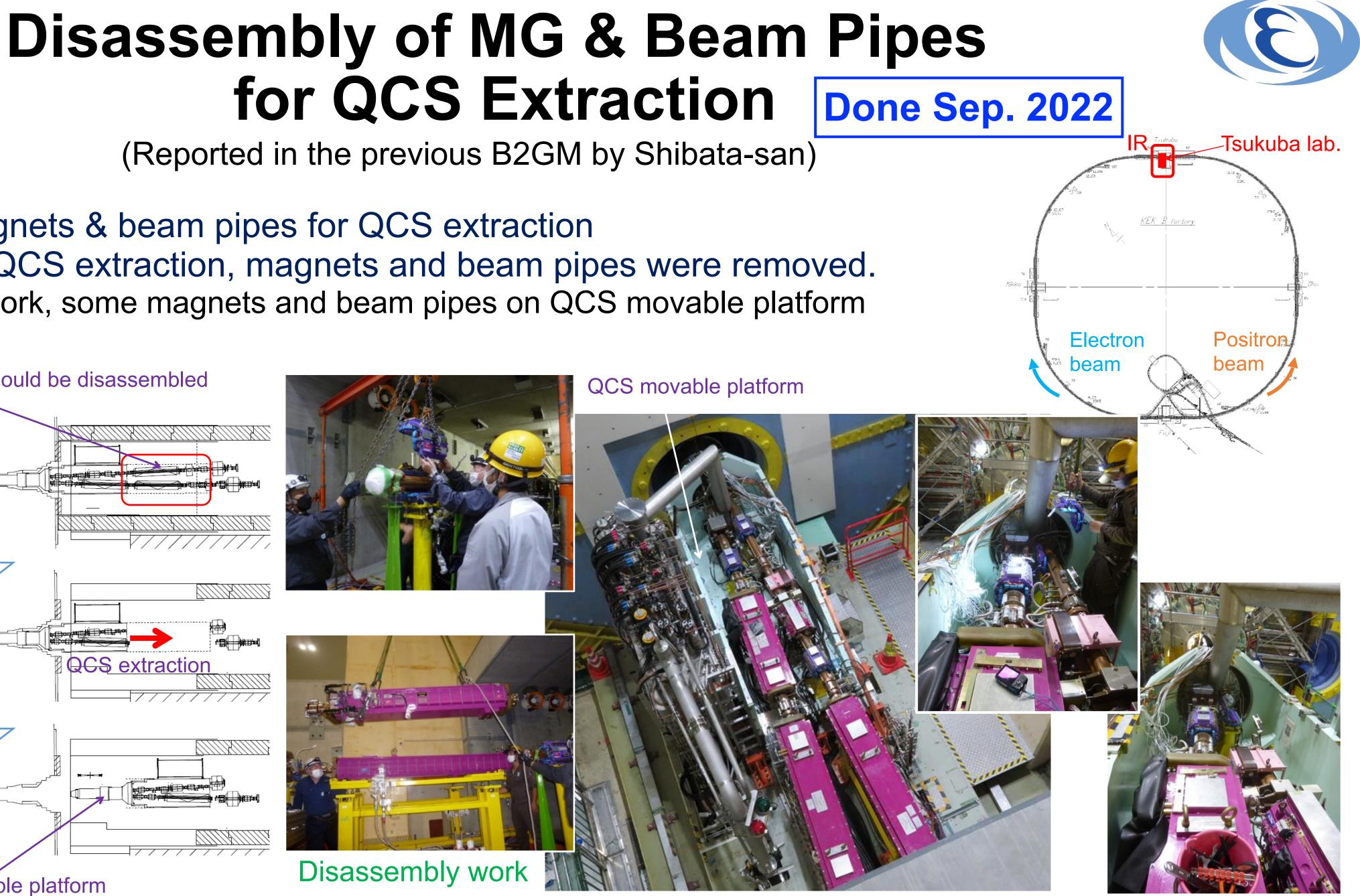


- Disassembly of magnets & beam pipes for QCS extraction To make space for QCS extraction, magnets and beam pipes were removed.
 - For QCS cryostat work, some magnets and beam pipes on QCS movable platform were also removed.

Magnets & beam pipes should be disassembled












(Reported in the previous B2GM by Shibata-san)

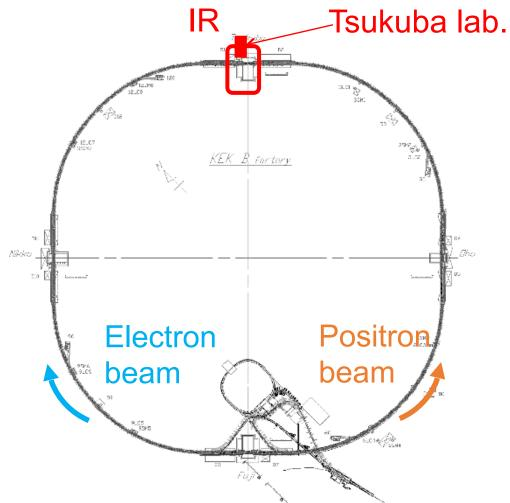
QCS extraction

- RVC disassembly was performed by Belle II and SuperKEKB for the first time.
 - RVC : Remote Vacuum Connection between IP bellows chambers and QCS beam pipes
 - DESY, who is RVC developer and has been in charge of RVC disassembly so far, also joined the work online. Thank you very much for the kind work manual and cooperation!!
 - Although camera for monitoring the RVC movement did not work, disassembly work went well.
- QCS extractions of both sides were completed successfully in one day!!





QCS Extraction



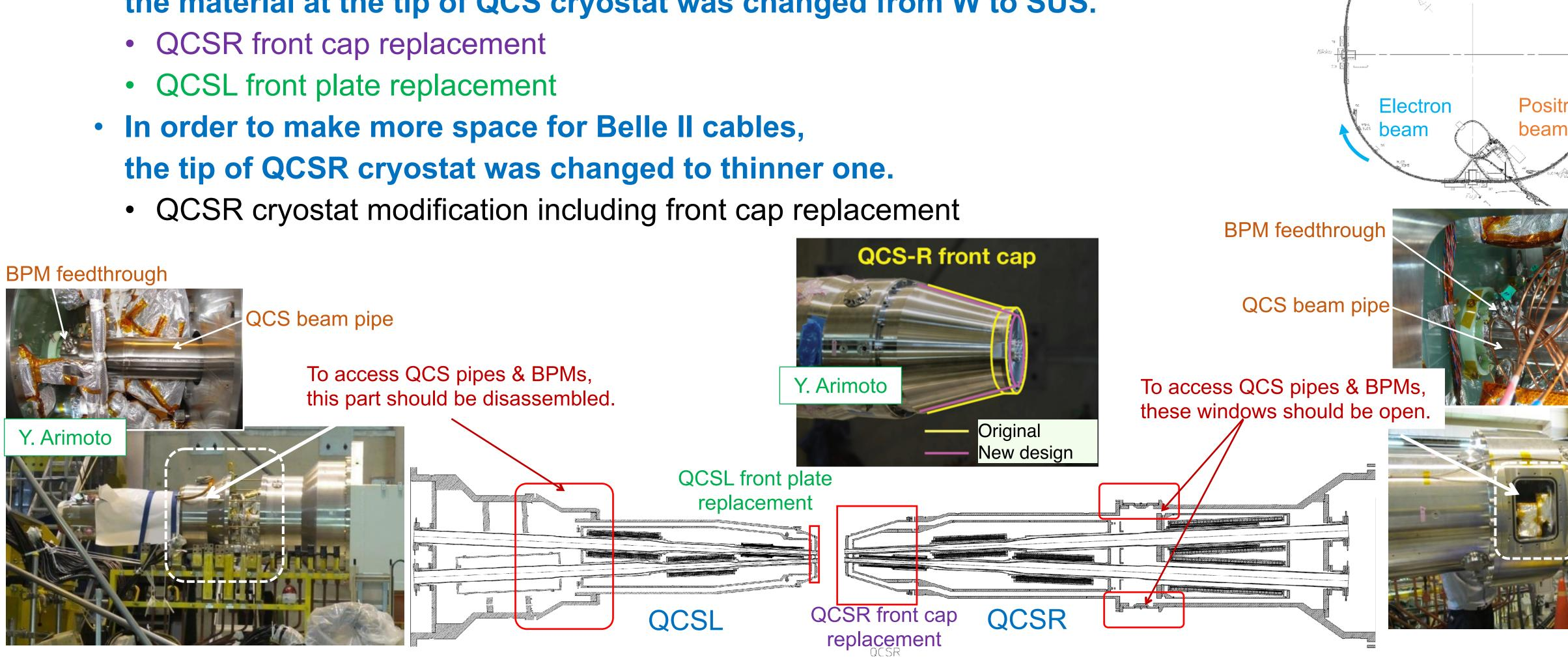




QCS Cryostat Modification (progress after the previous B2GM)

QCS cryostat modification

- In order to reduce Belle II background noise, the material at the tip of QCS cryostat was changed from W to SUS.



B2GM, June 5th 2023, T. Kobayashi











QCS Cryostat Modification (Feb. - Mar. 2023)

To reduce Belle II background noise,

- QCS-L
 - Changed the material of the front plate from tungsten to stainless steel






To make more space for Belle II cables,

- QCS-R
 - **Replace the front cap** with thinner one
 - Made of stainless steel





B2GM, June 5th 2023, T. Kobayashi





QCS-R Front cap was replaced










QCSR Sevice Cryostat Vacuum Leak

(As reported in the previous B2GM by Shibata-san)

- QCSR service cryostat
 - Pressure in QCSR service cryostat has been higher than that in QCSL.
 - <u>Residual gas analysis showed that vacuum leak has occurred in QCSR service cryostat.</u>
 - However, vacuum leak test before LS1 did not detect any vacuum leak.
 - After QCS extraction, thorough vacuum leak test was performed.
 - At last, the location of the vacuum leak was identified!!. (Oct. 2022) • \rightarrow Repair work was progressed in this year.



B2GM, June 5th 2023, T. Kobayashi

adiabatic vacuum

was found in 2022

This vacuum is Positron Electron for thermal insulation beam beam to keep superconducting (not in beam line).

Vacuum leak test work of QCSR service cryostat



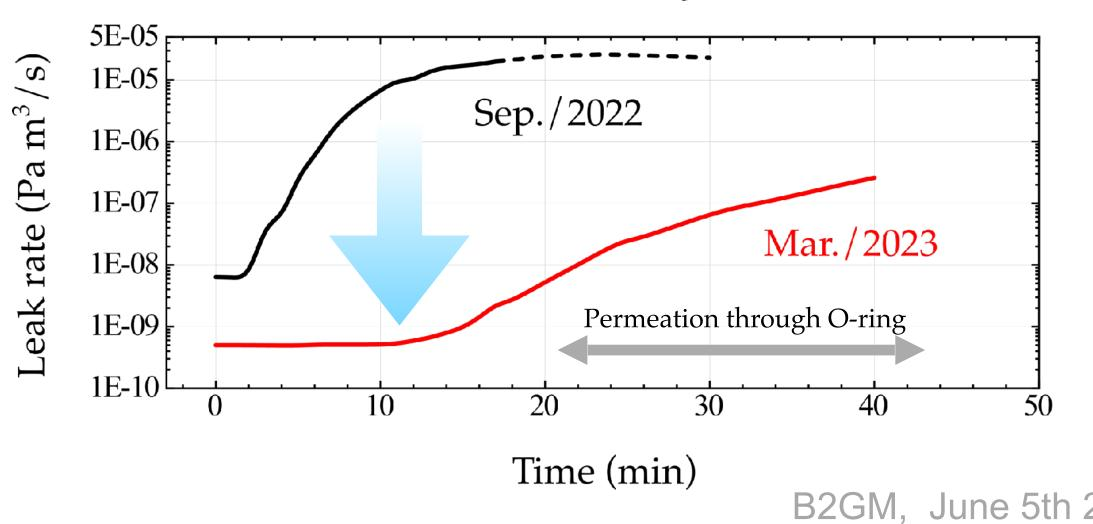







Vacuum Leak Repair Work (Mar. 2023)

- We opened the service cryostat at QCS-R and checked the O-ring surface
- The fiber-like object was found on the surface of the O-ring.
- We replaced the O-ring with the new one, cleaned the groove and the flange surface, and reassembled the cryostat.
- As the result of a helium leak test, It was confirmed that the leak has successfully stopped.



QCS R service cryostat





B2GM, June 5th 2023, T. Kobayashi





New Concrete Shields for IR

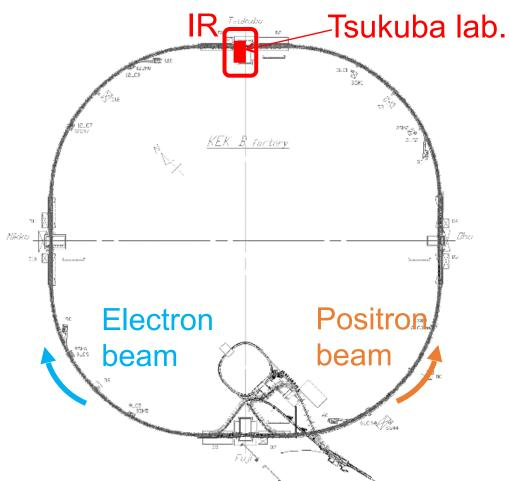
- To suppress background noise of Belle II, two-concrete shields will be replaced with new ones.
 - New concrete shields have been delivered in March 2023
 - They will be reinstalled in mid September 2023.

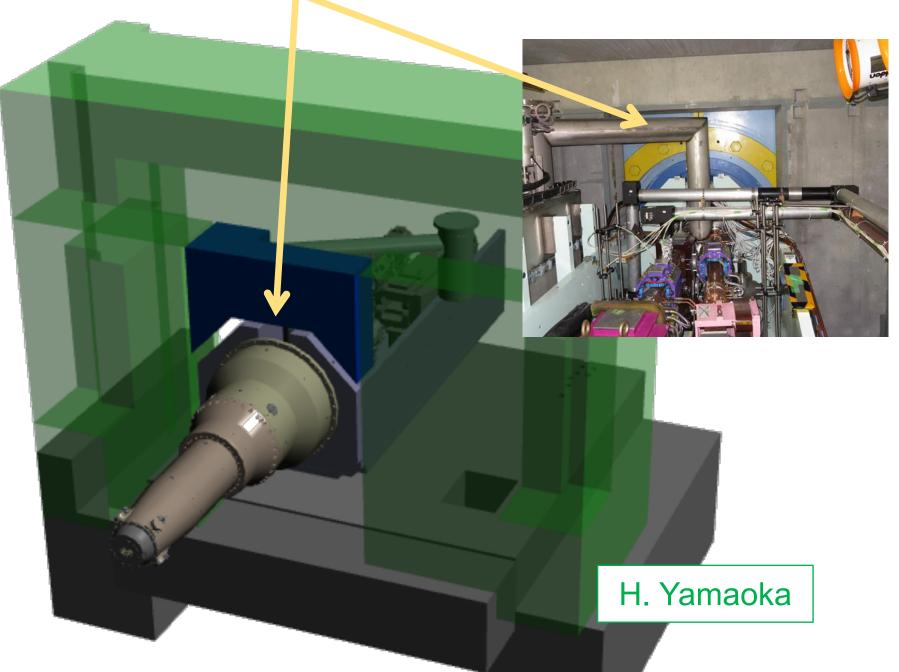




Belle II, ced with new ones. d in March 2023 er 2023.

> By using the new shields, this opened space will be filled with concrete.

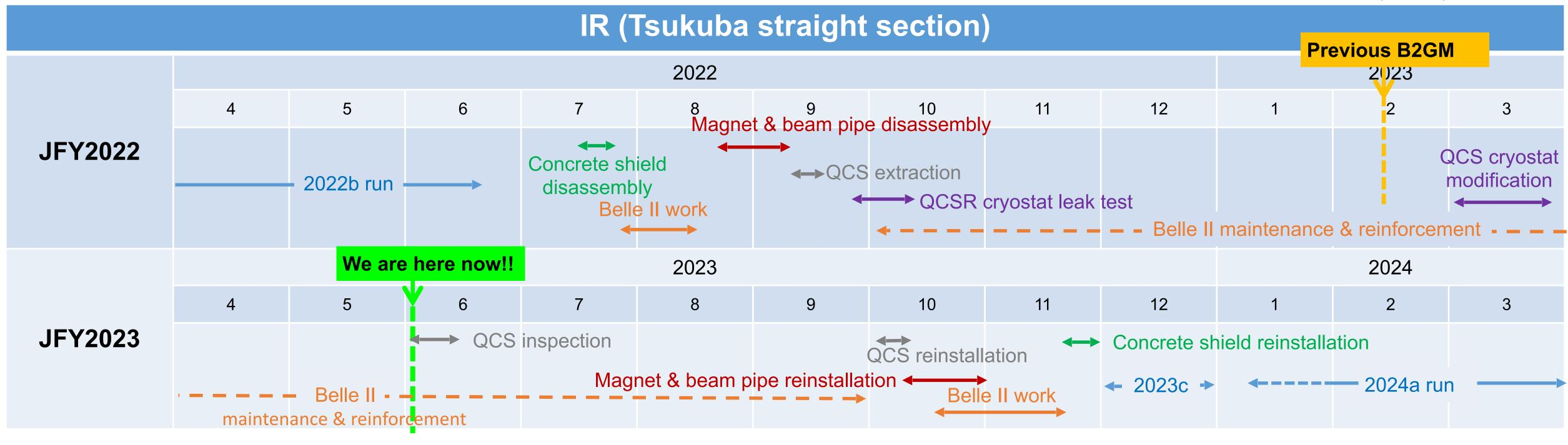




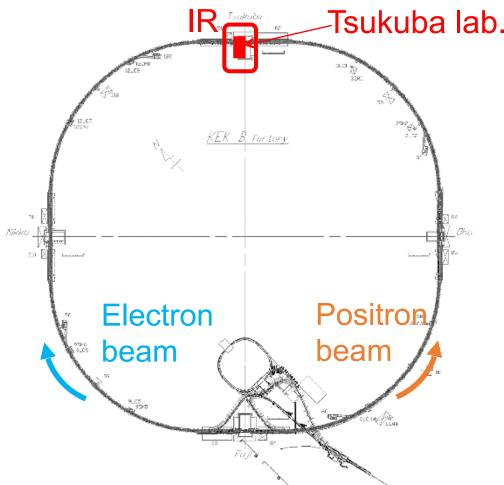


Remaining works for IR

- Remaining works in accelerator tunnel:
 - **Belle II maintenance & reinforcement (~ Sep 2023)** ullet
 - QCS periodical self-inspection (Jun 2023) \bullet
 - QCS reinstallation (Oct 2023)
 - **Concrete shield reinstallation (Nov 2023)** ullet
- All works can be completed by the end of Nov 2023.
 - It is required to coordinate the schedule with Belle II work and NLC construction. \bullet





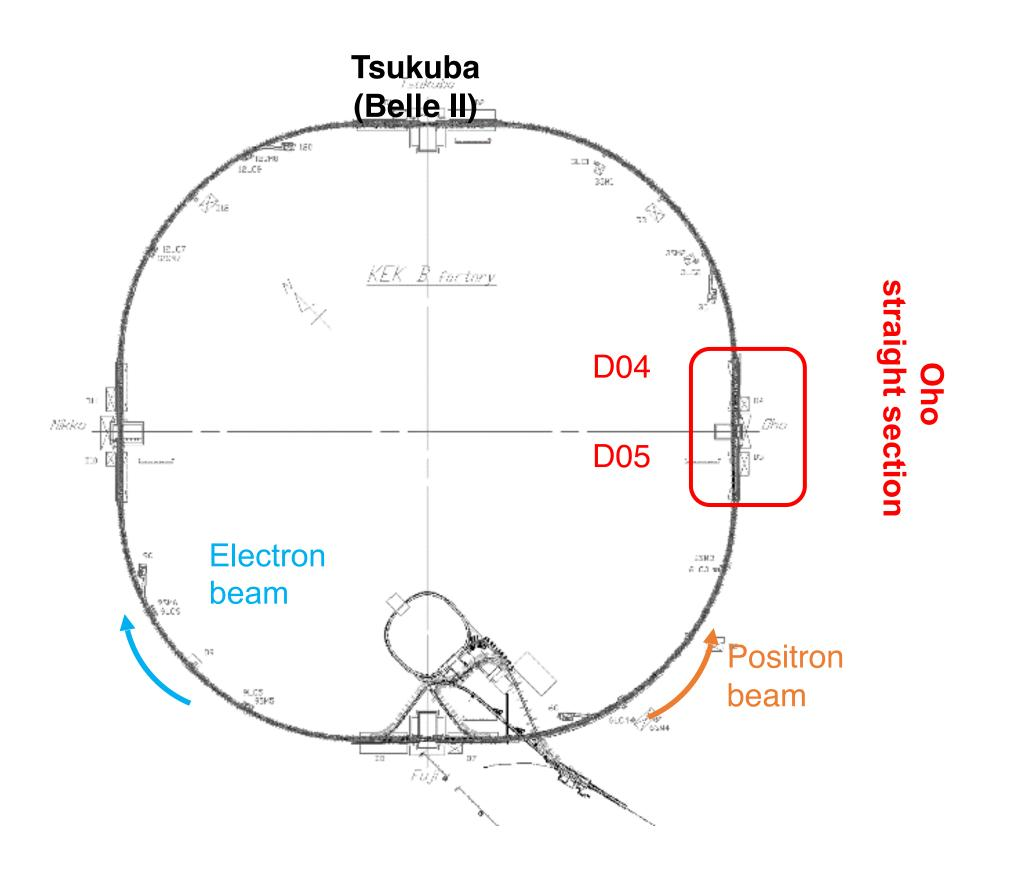








Oho Straight Section



B2GM, June 5th 2023, T. Kobayashi



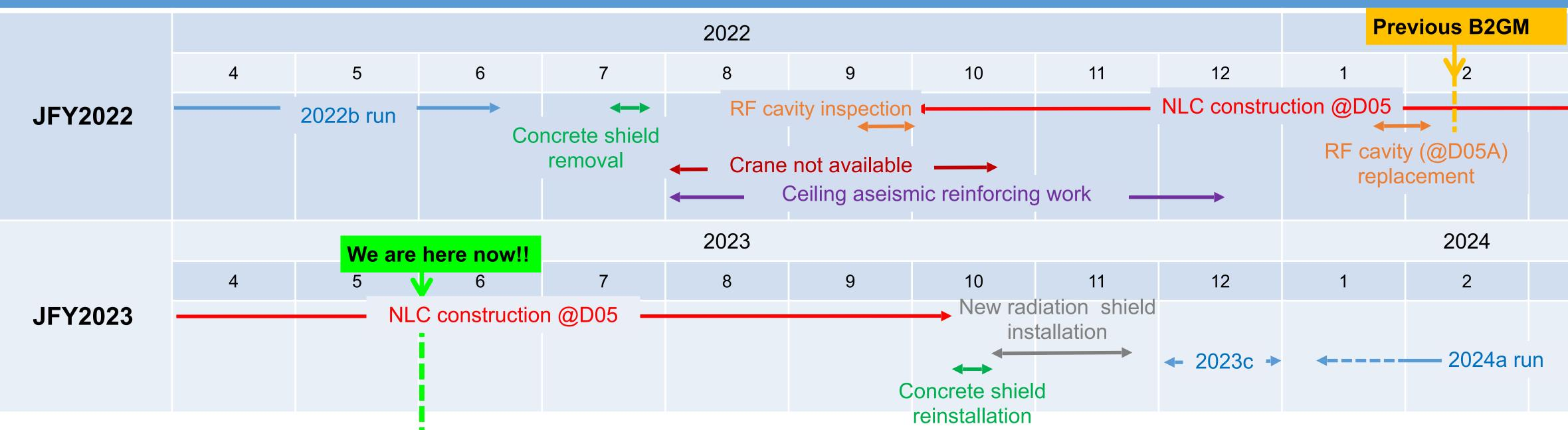


Oho Straight Section

- Major work items in accelerator tunnel:
 - Disassembly and reinstallation of concrete radiation shields
 - Non Linear Collimator (NLC) construction (LER)
 - RF cavity@D05A replacement (LER) ... done!
 - Ceiling aseismic reinforcing work...done!
 - Installation of new radiation shields for NLC



Oho straight section (D05)

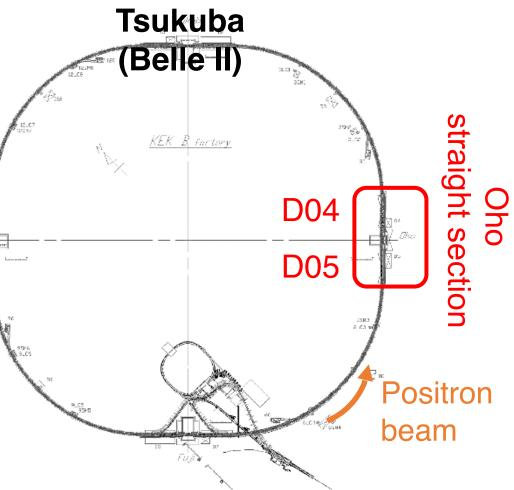


B2GM, June 5th 2023, T. Kobayashi



D05 straight section








3	
3	
0	

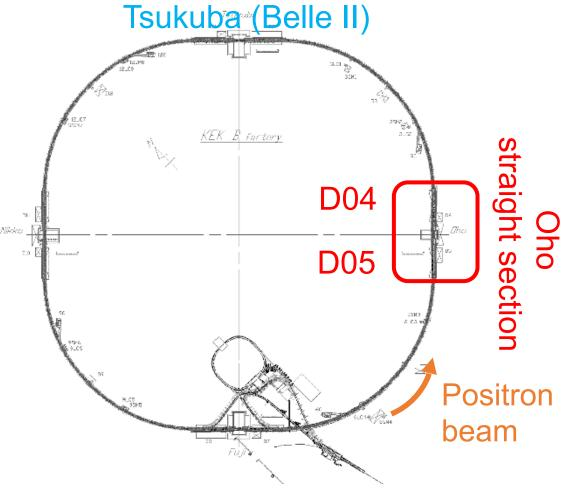




Concrete Shields Disassembly @Oho

- Concrete radiation shields disassembly (already done, July 2022)
 - Concrete radiation shields were temporarily removed for NLC construction.
 - The concrete shields are placed outside Oho laboratory building, now
 - They will be reinstalled in October 2023.









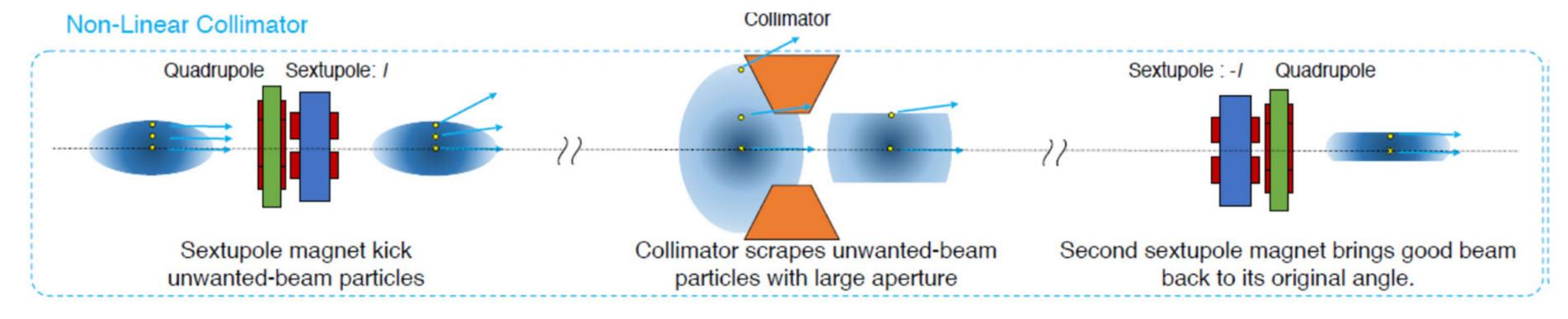
Disassembled concrete shield



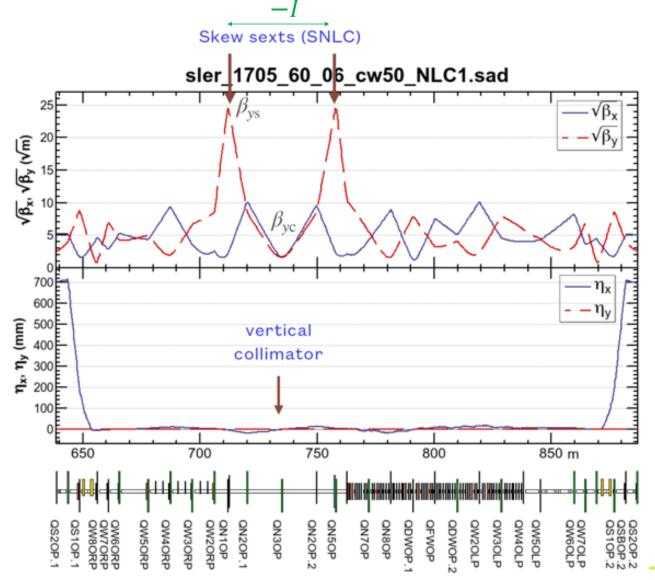


Non Linear Collimator (NLC) Installation

In order to relax the transverse mode coupling instability (TMCI), NLC is applied to LER.



Enlarge beam size by nonlinear kick of the skew-sextupole



 $L_{\rm sc} \pi$

 $\Delta \mu_y = \frac{1}{2}$

Super

KEKB

Requirements for the NLC optics:

• Large $\beta_y = \beta_{ys}$ at the (skew) sextupole.

$$-\beta_y = \beta_{yc} \text{ at the col} \sqrt{\beta_{yc}\beta_{ys}} \approx 1.7 \times L_{sc}$$

[K. Oide]

- A (skew) sextupole pair connected by a -I transformation.
- No dispersion at the sextupoles and the collimator.
- ≈ 0.25 vertical phase advance between the sexts and the IP.

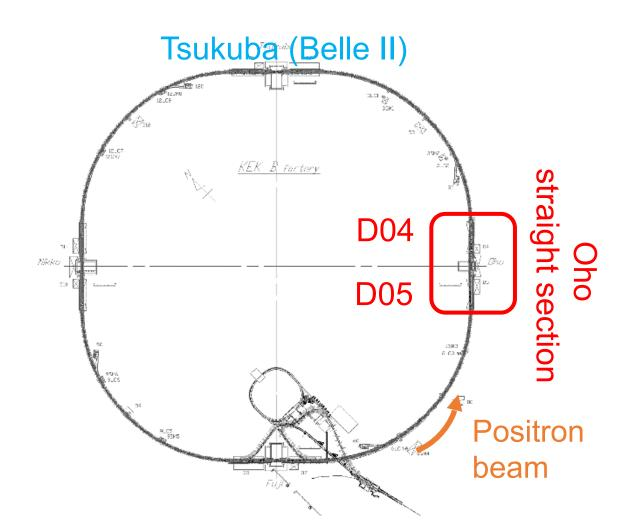
Five sections of wigglers are removed!

Here the collimator is placed right before the center quad (QN3OP) If the quad is split into two pieces, the collimator can be placed in the middle of them.





llimator:



NLC is installed at Oho D05 section in LER, where the optics satisfies the requirements for NLC

June 17, 2021 K. Oide 17

Oho straight section is optimum for NLC-installation.



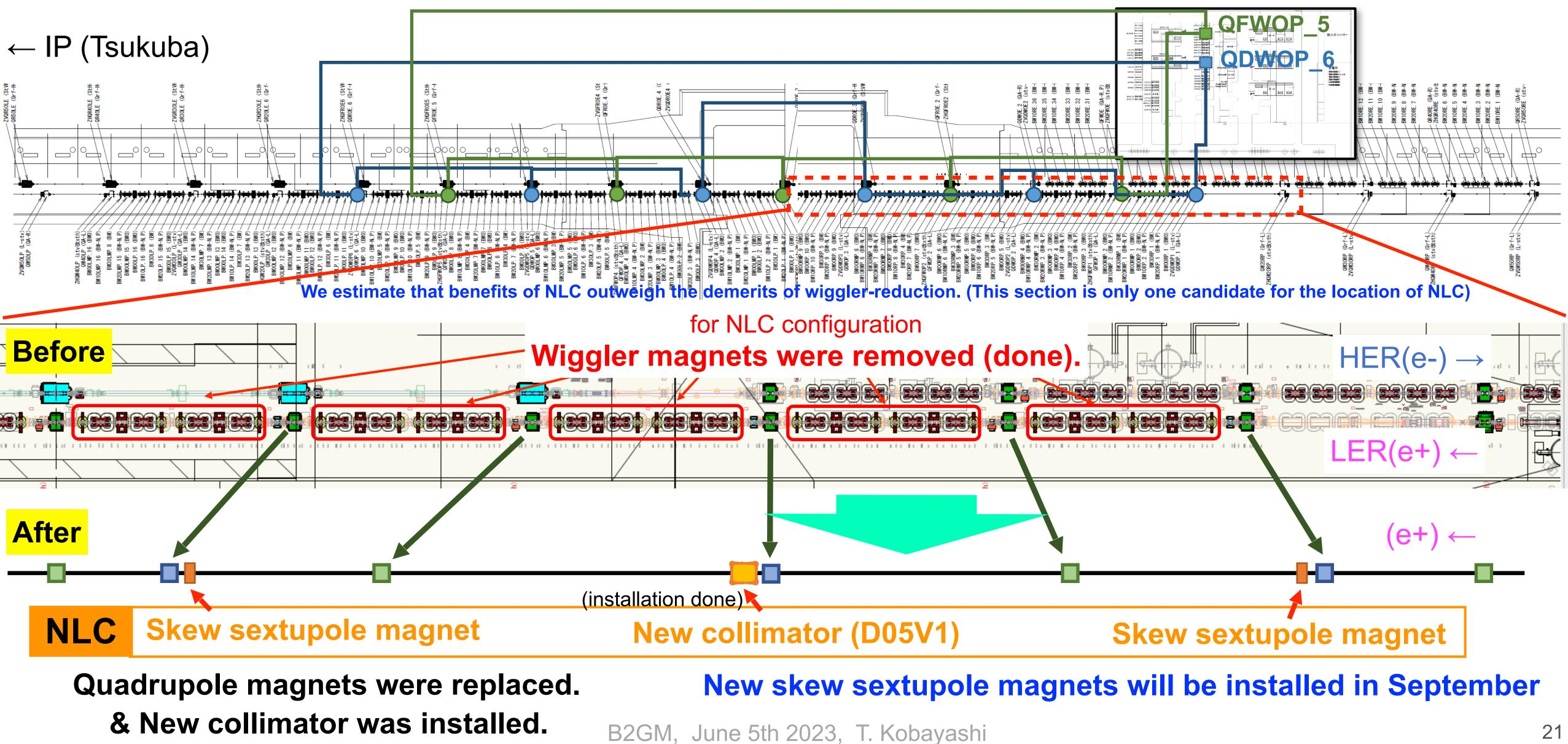






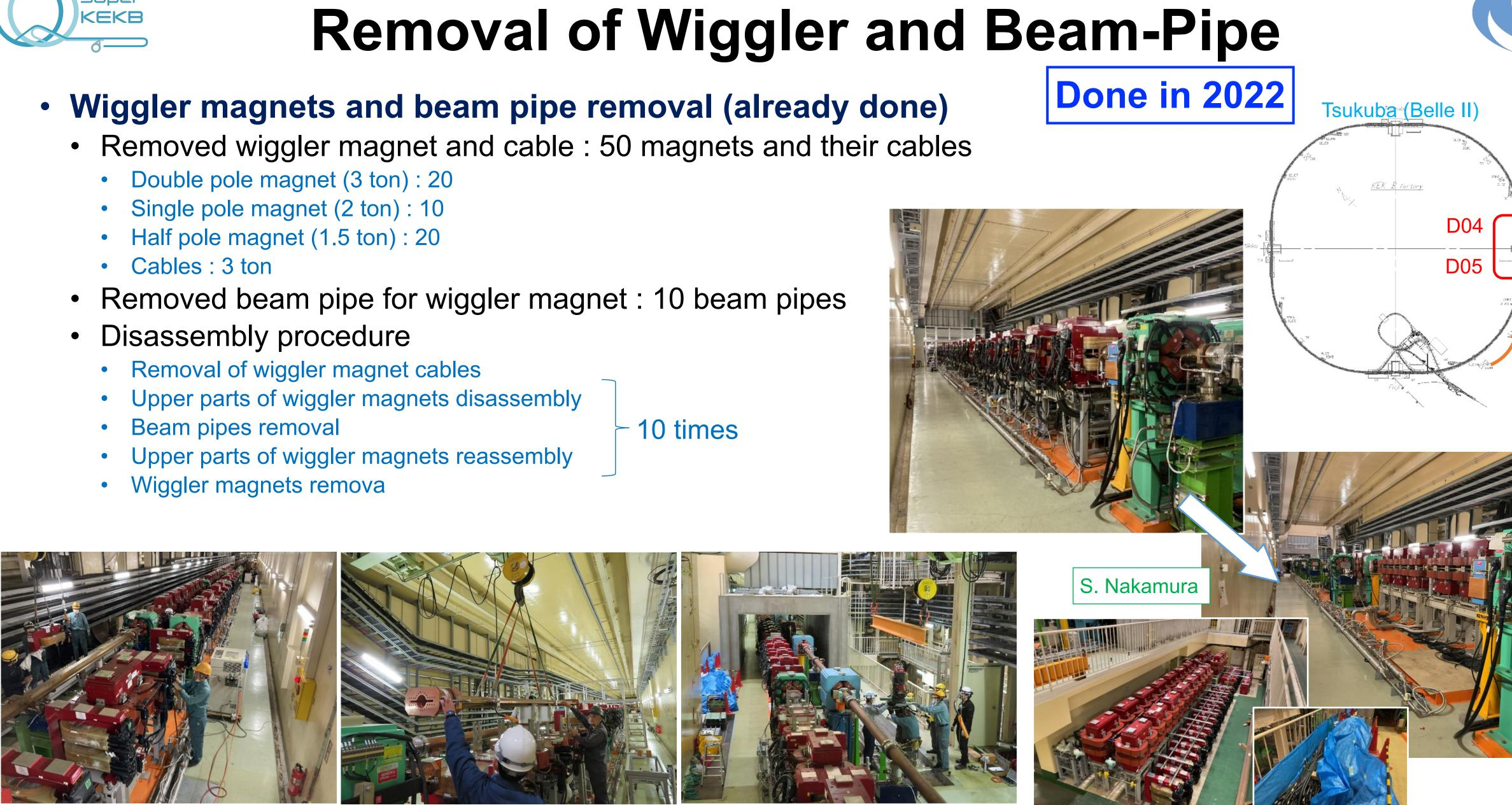
NLC Composition (Re-configuration of Beam Line) is continuing...

@Oho Straight Section (downstream of D05 RF section)





- - Cables : 3 ton



Wiggler beam pipe removal work

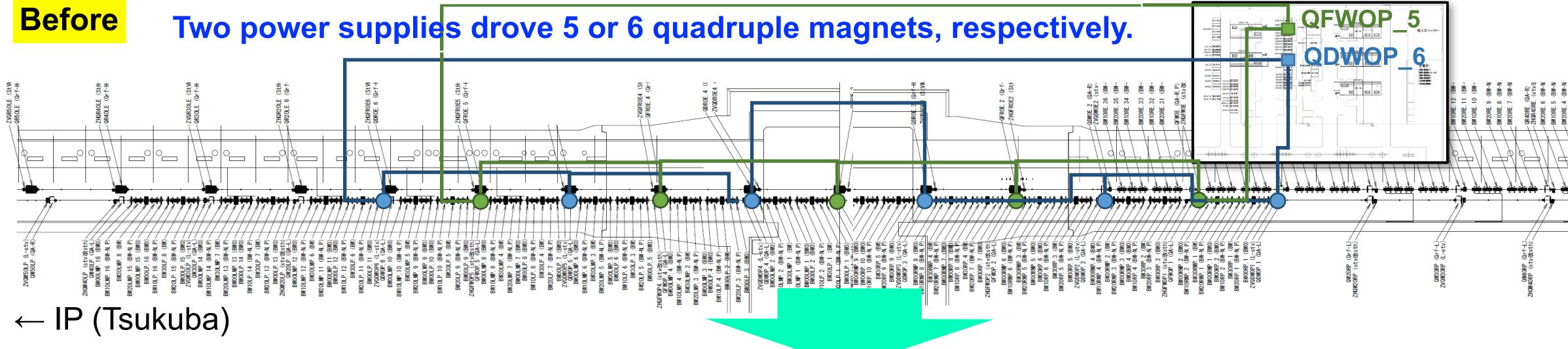


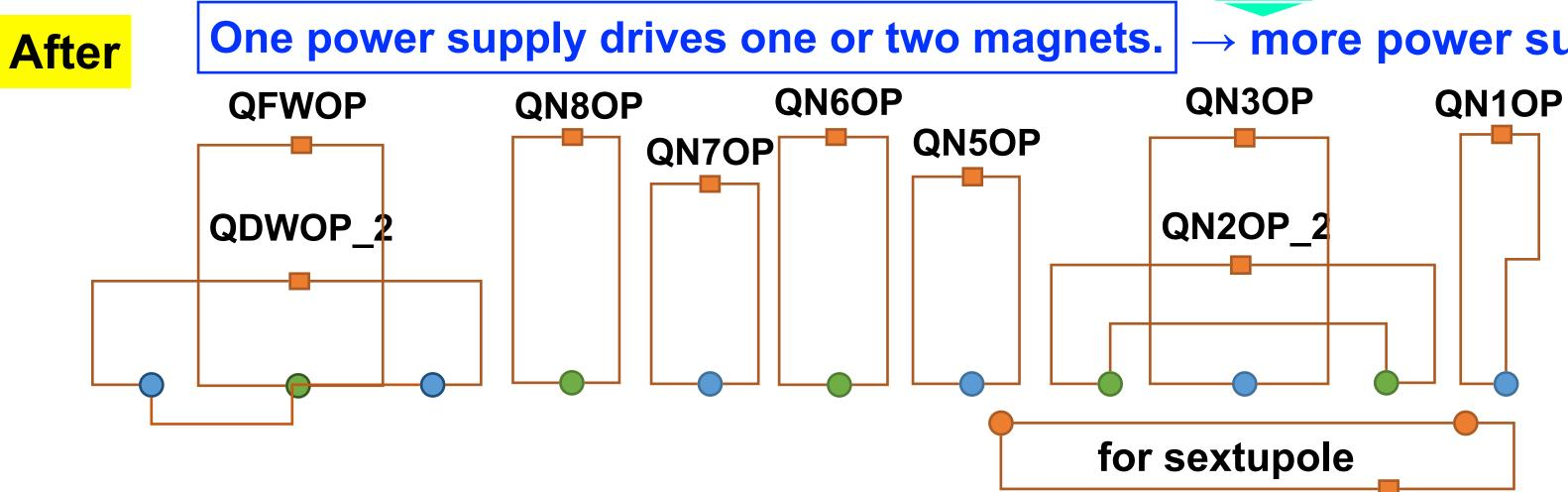






Magnet Re-Cabling for New Configuration at D05 section






Additionally new power supplies will be installed in September, and test operation of them will start in October. Re-wiring works between the power supplies and magnets has done.

B2GM, June 5th 2023, T. Kobayashi

 \rightarrow more power supplies are needed.

<image>





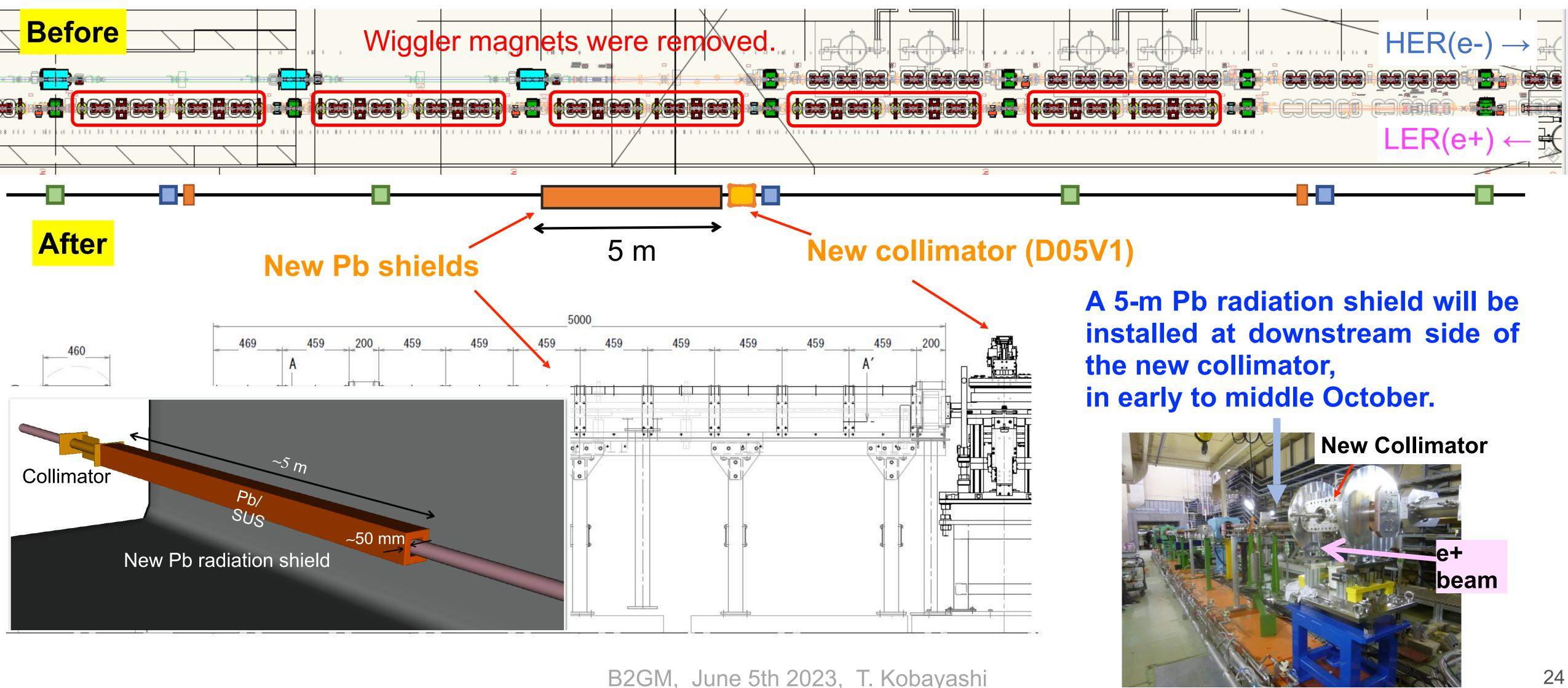






Remaining1: New Radiation Shield Installation

 \leftarrow IP (Tsukuba)



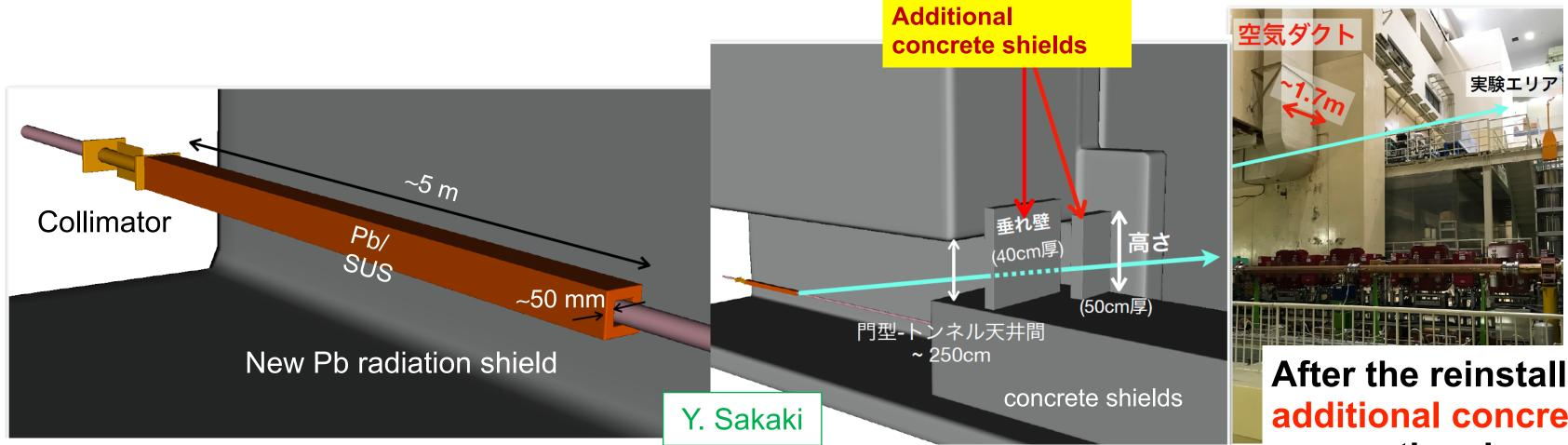






Remaining2: Concrete Shields Addition

The additional concrete shields will be install to protect the OHO experimental hall from the radiation from the collimator.





B2GM, June 5th 2023, T. Kobayashi



After the reinstallation of the concrete shields, additional concrete shields will be placed on top of the conventional concrete shields.

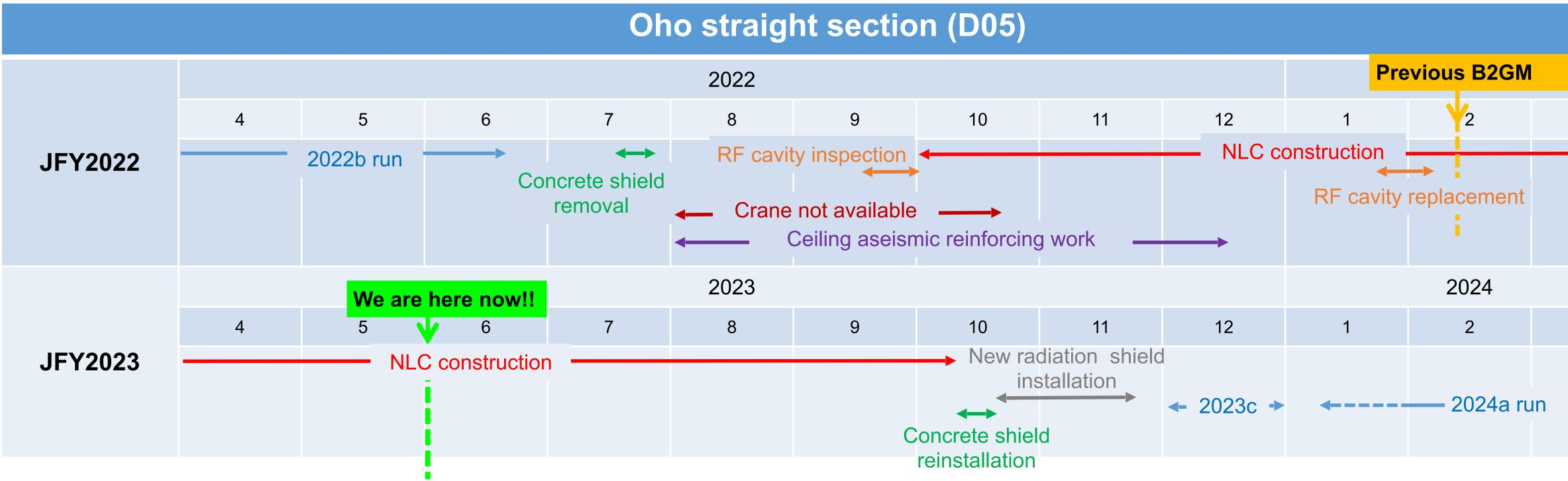


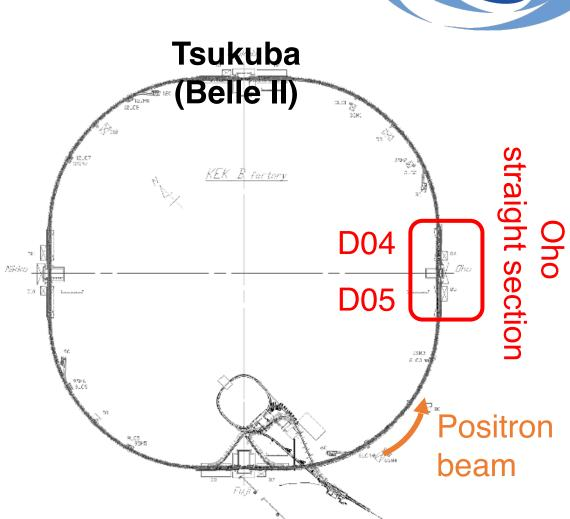




Oho Straight Section

- **Remaining works in accelerator tunnel:**
 - NLC construction (will be completed by Sept. 2023)
 - New radiation shield installation (Oct.~ Nov. 2023)
 - Concrete shield reinstallation (Oct. 2023)
- All works will be completed in December 2023.
 - Schedule is very tight.



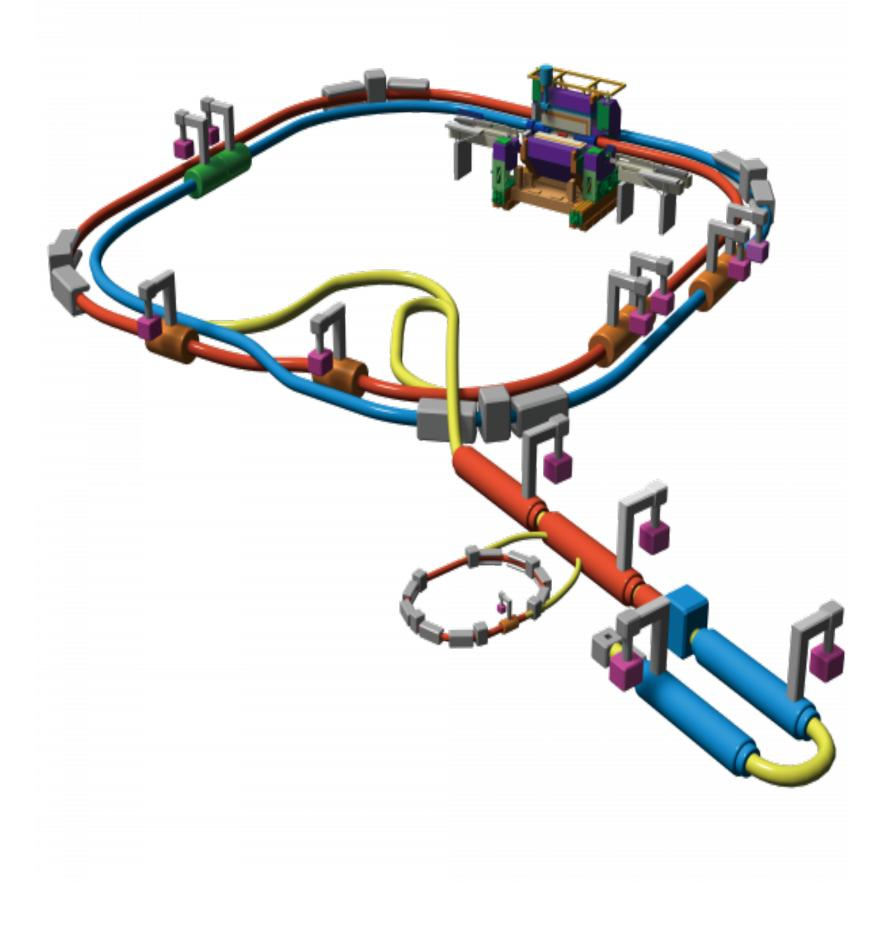




3	
3	







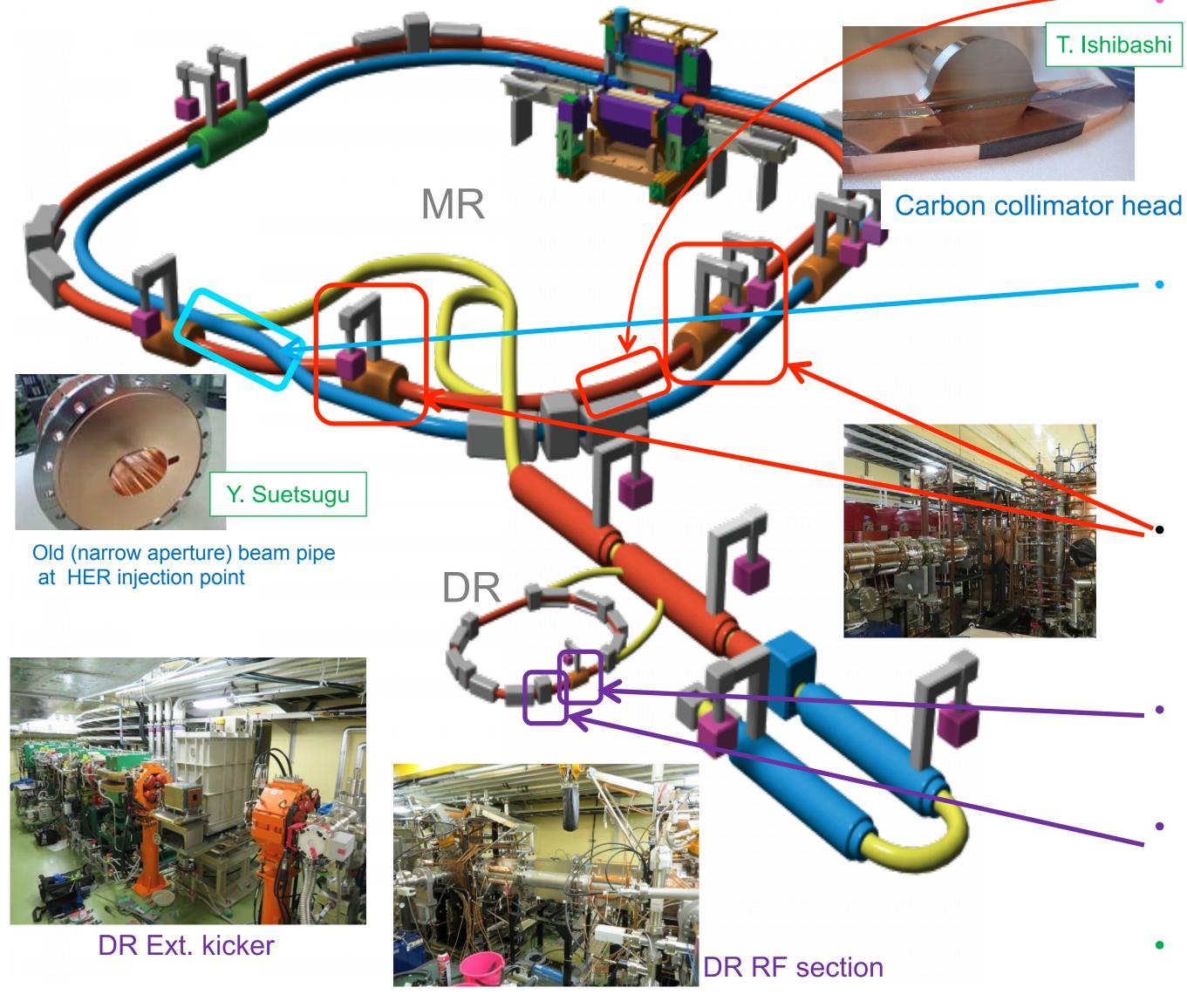
B2GM, June 5th 2023, T. Kobayashi







Other Major Works in MR during LS1





Robust collimator head (LER)



- As countermeasures against collimator destruction due to kicker-pulser misfiring
 - Replacement with carbon head of horizontal collimator D06H3
 - Relocation from D06H1 to D06H4
 - Carbon head production : ~ March 2023 (done)
 - Head replacement : Spring ~ Summer 2023
 - Collimator relocation : Spring ~ Summer 2023

New beam pipes at HER injection point for wide aperture

- For injection efficiency improvement
 - Beam pipe design at HER injection is changed for wider aperture & New BPM will be applied for precise measurement of injected beam
 - New beam pipe production : ~ March 2023 (done)
 - Beam pipe replacement : now ~ Summer 2023
 - Septum baking : ~ Summer 2023?
- RF cavity modification and replacement (LER) Done!
- For stable operation with larger beam current
 - Modification : Input coupler replacement, cooling power enhancement, coaxial line modification, etc. (done)
 - Cavity replacement (D05A) : January ~ February 2023 (done)
- Vacuum seal replacement at RF section (DR).....Done!
 - For pressure reduction
 - Elastomer gaskets were replaced with metal gaskets for dummy pipe connections.(done)
 - DR Extraction kicker power supply modification and repair (DR)
 - For stable operation
 - Modification : December 2022 ~ August 2023
- And so on...





Robust Collimator Head (LER) Change to

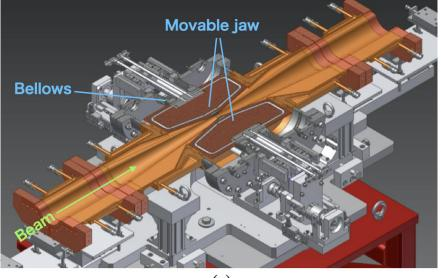
•

•

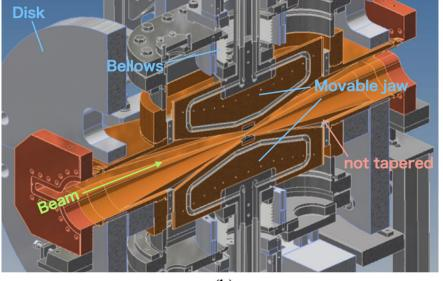




Structure of collimator for horizontal (a) and vertical (b)








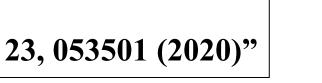
For details of the collimators, refer to "T. Ishibashi et al. Phys. Rev. Accel. Beams 23, 053501 (2020)"



As countermeasures against collimator destruction due to kicker-pulser misfiring,

• Replacement with carbon head of horizontal collimator D06H3. Collimator relocation from D06H1 (upstream of D06H3) to D06H4 (downstream of D06H3) to collimate the beam passing through D06H3.





B2GM, June 5th 2023, T. Kobayashi



relocated from D06H1





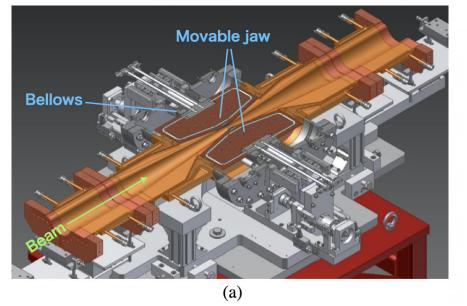


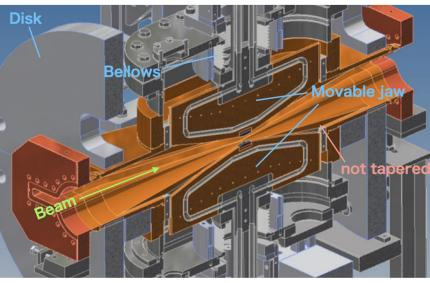
Damaged Collimator Head Replacement

Structure of collimator for horizontal (a) and vertical (b)

HER D01V1


LER D06V1







(b)

B2GM, June 5th 2023, T. Kobayashi











replace

New Ti Head









Sudden Beam Loss (SBL)

One of the major concerns for the operation

B2GM, June 5th 2023, T. Kobayashi



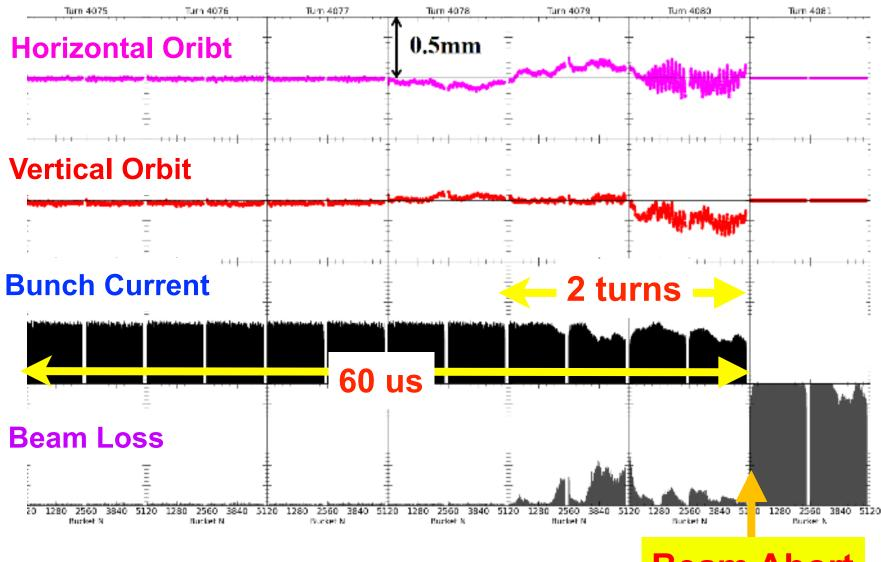


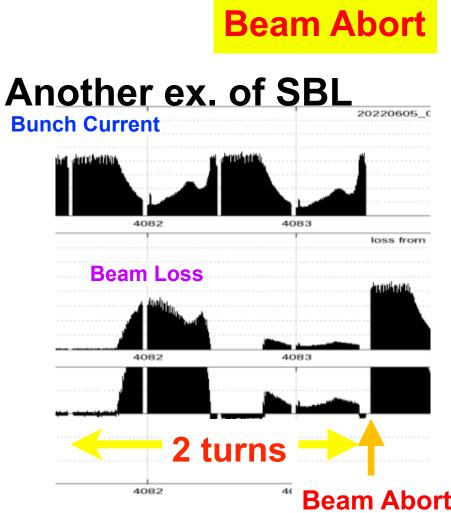
- Frequently, (10~20% of all aborts) the beam suddenly disappears just before the abort. This is very rapid phenomenon within few turns. (1-turn = revolution period = 10us)
- The cause of SBL is still unknown.
- Harmful effects of SBL;
 - Damage to collimators and other accelerator components,
 - Quench of the final focusing superconducting magnets (QCS),
 - Large backgrounds to the Belle-II detector,
 - Inability to store high current due to beam abort. \rightarrow A task force was established to investigate and resolve the causes of SBL.
- We continue to review the data before LS1 from various aspects.

Sudden Beam Loss (SBL)



An obstacle for high luminosity of 10³⁵cm⁻²s⁻¹ is sudden beam loss (SBL).



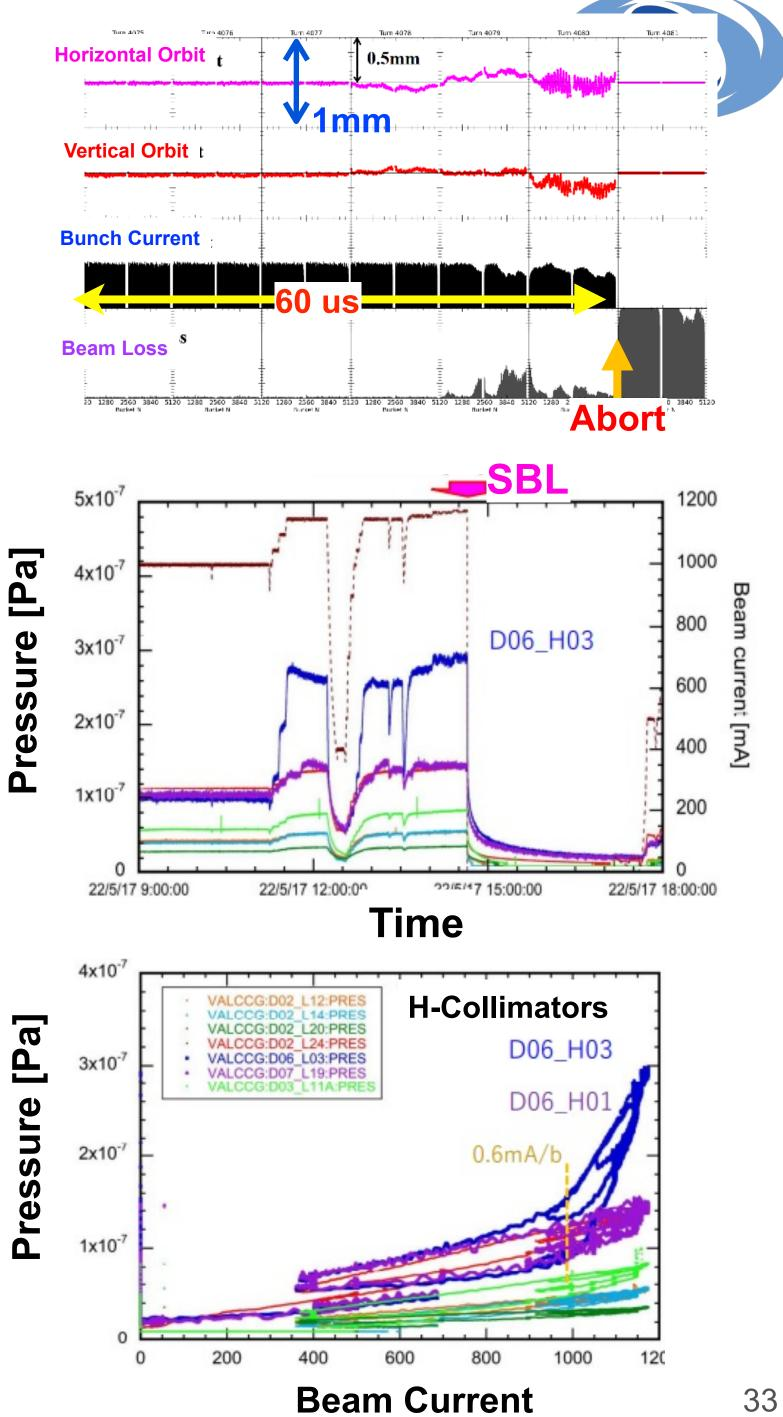




Super KEKB

SBL : **Observation** (more details)

- The beam suddenly disappears just before the abort.
- Beam loss occurs in both HER and LER, but the damage to the hardware is particularly large when loss occurs in LER.
- We don't know if it will happen even with a single beam or low current beam because we haven't operated for a long time.
- The starting point of beam loss depends on the tuning of the collimator and is not limited to a specific location.
- Just before the beam loss begins, the orbit appears to move, but its value is small $\sim O(0.1 \text{ mm})$.
 - The orbit is changing < O(1mm) after the beam loss.
 - No oscillations, which could be precursors to beam loss, are observed.
- Pressure bursts have been observed all over the place. (They rarely occur in the same place except at the collimator section.)
- Regarding the pressure of D06H3 and H1 collimators, there are rapid or nonlinear increase of pressure depending on the beam current.







Candidates for Reason of SBL

- Damage of vacuum component (RF Finger) @KEKB & PEP-II
 - Beam phase changes (beam energy losses) observed ms to several hundred µs before aborts. \rightarrow The time scale differs from that of SBL.
 - Abnormal temperature rise at bellows chambers had been observed and the catastrophic damages in the RFfinger had been confirmed. \rightarrow We could not find that damage.
- Dust : Early stage @ SuperKEKB
 - Vacuum chambers were cleaned or tapped to remove as much dust as possible.
- Electron Cloud
 - SBL should be measured only in LER. \rightarrow SBL is also measured in the HER beam.
 - the order of 1E13/m3 to 1E14/m3 \rightarrow How this relates to SBL?
 - Curious behavior of the pressure in D06H3 collimator may suggest the formation of a discharge or electron cloud. • Simulations show that the electron density distribution changes with time and a maximum electron density is on
- Fireball (Measured @ RF cavity): Microparticle heated by beam-induced field may cause plasma-growth or vacuum arc at metal surface.
 - The vacuum chamber is made of copper with low sublimation point and collimator head is made of tungsten or tantalum with high sublimation point.

 \rightarrow The situation has the potential for a fireball to be formed.

• This fireball hypothesis could explain SBL ($\sim \mu s$) due to the fast plasma evolution (~ 100 ns at the fastest)



(Supposition of the reasons: none of these candidates are proved)

- B2GM, June 5th 2023, T. Kobayashi





Works during LS1 for SBL (in progress)

- Replacing damaged collimator head.
- Copper coating of collimator heads.
- Applying an external magnetic field of 40G or higher to collimator head.
- Enhancement of monitors (acoustic sensor, loss monitor, beam oscillation recorder...).
- Simulations of plasma and beam interactions (Study for fireball hypothesis).

are in progress.

Investigation of SLB has to be continued...

B2GM, June 5th 2023, T. Kobayashi





Summary

Many upgrade & maintenance works are progressed during LS1.

- LS1 started in July 2022 and will end in November 2023. Next beam operation is scheduled to restart in December 2023.
- Progress of "IR works" & "NLC construction" were reported.
 - And also, damaged collimator heads were replaced with new ones.
 - Most planed works will be completed by October 2023.
 - Beam operation will resumed from December 2023.

Sudden Beam Loss (SBL) is one of the concerned issues to be solved.

- Continuation of investigation or study of SBL is needed to avoid it.



• Frequently, the beam suddenly disappears within few turns just before the abort. • The cause of SBL is still unknown. (Several candidates for the cause are considered.)

Thank you for your attention.





B2GM 2023.6.5





Backup Slides







Remaining Works for NLC

Required works for NLC construction

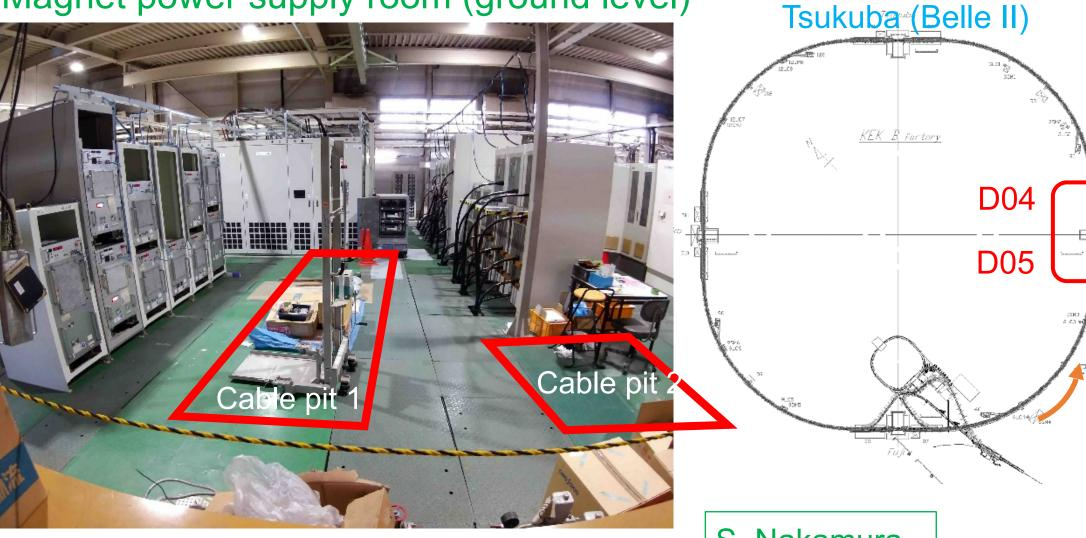
- Collimator relocation from D03V1 ullet
- Q magnet relocation (done) and alignment \bullet
- Skew sextuple magnets installation ullet
- Beam pipe installation lacksquare
- Installation of new power supplies ullet
- Magnet cabling works lacksquare

Radiation shielding enhancement


- Production & installation of new Pb radiation shields lacksquare
- Production & installation of additional concrete shields \bullet
- Reinstallation of concrete shields

~5 m collimator Pb/ (40cm厚 SUS ~50 mm 門型-トンネル天井間 ~ 250cm New Pb radiation shield concrete shields Y. Sakaki

Magnet power supply room (ground level)



S. Nakamura

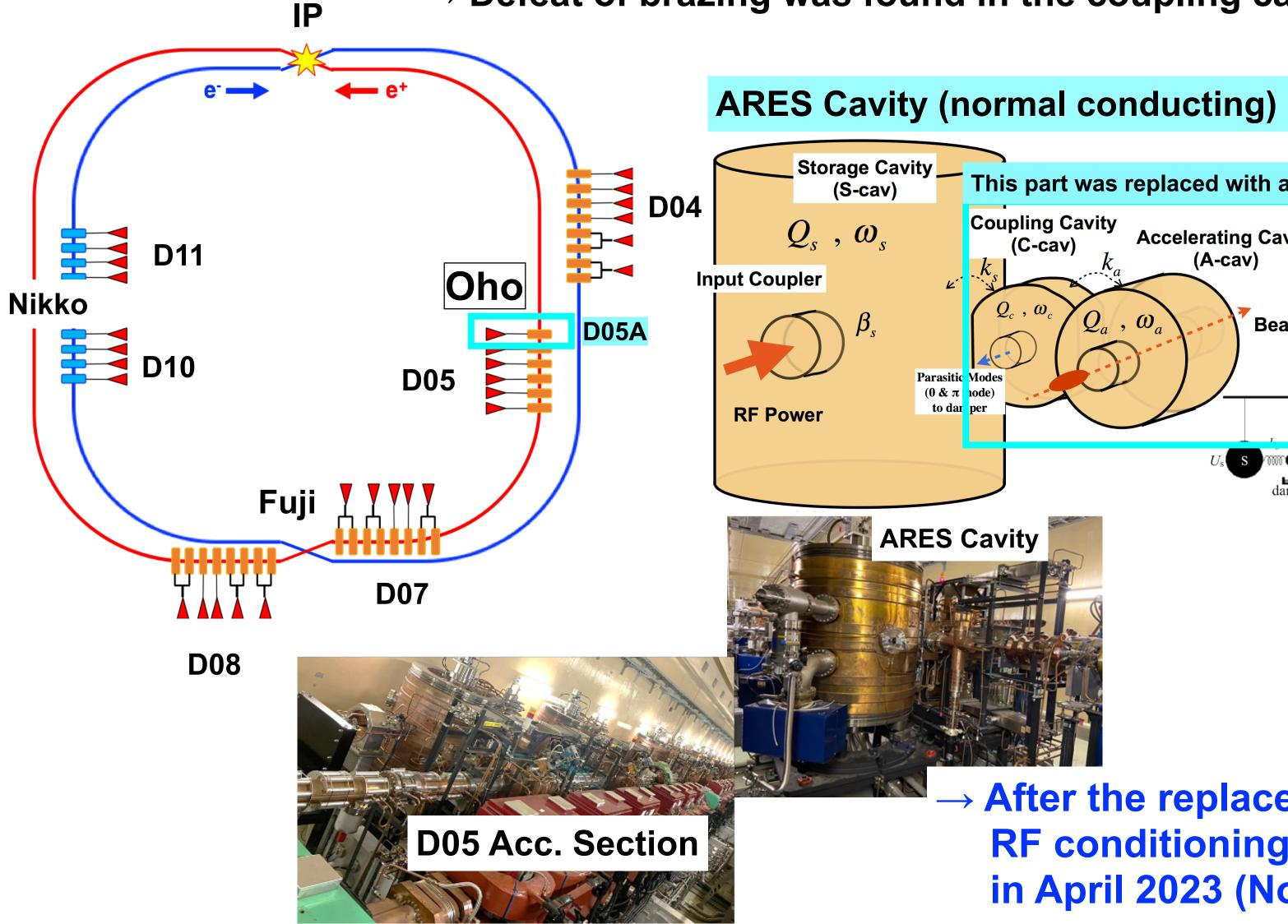









RF Cavity Replacement @ D05A T. Abe



B2GM, June 5th 2023, T. Kobayashi

Breakdown often occurred at D05A cavity. (down rate was high at D05A) \rightarrow Defeat of brazing was found in the coupling cavity. \rightarrow Replaced **Done Feb. 2023**

Storage Cavity This part was replaced with a spare Coupling Cavity **Accelerating Cavity** (A-cav) Beam Axis



\rightarrow After the replacement, **RF conditioning was successfully done** in April 2023 (No problem was found).

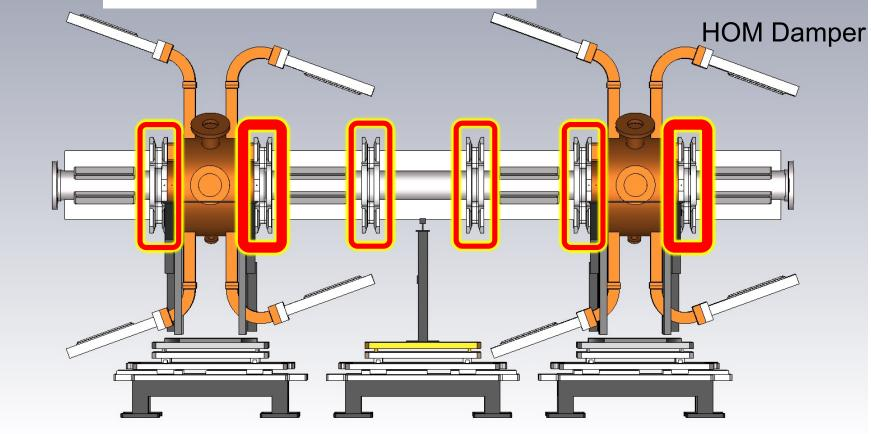





Vacuum Seal Replacement @ DR RF section


- For pressure reduction

RF Cavities for DR











Vacuum seal replacement at RF section (DR).....Done!

Elastomer gaskets were replaced with metal gaskets for dummy pipe connections.





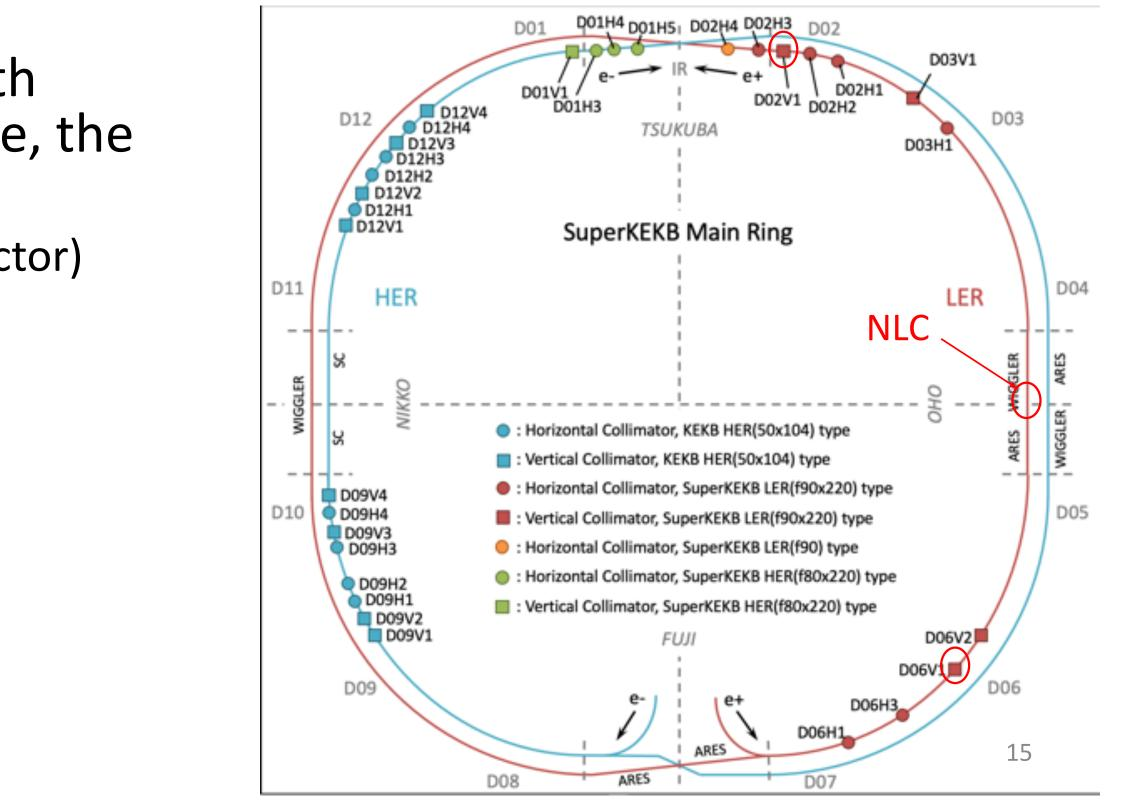


Plan – Non-linear collimator at LER OHO section

- Present collimator setting (2021ab)
 - D06V1: primary collimator: most tightly closed and suppresses the injection BG.
- •If we can replace D06V1 collimator with non-linear collimator (NLC) for example, the $\Sigma \beta_{\nu} k_{\nu}$ dramatically decreases.

(βy: vertical beta function, ky: vertical kick factor)

• D02V1: second collimator: closest vertical collimator to IP and very important to suppress BG D06V2, D03V1: backup: not so tightly closed. D03V1 can be used for a backup of D02V1.







Plan – Non-linear collimator at LER OHO section

	β _y [m]	2021-06-30 [mm]	2021-07-02 [mm]
D06V1 top	67.3	3.06	3.84
D06V1 bottom		-2.65	-2.65
D06V2 top	20.6	2.27	2.25
D06V2 bottom		-2.26	-2.24
D03V1 top	17.0	8.00	7.99
D03V1 bottom		-8.00	-7.99
D02V1 top	13.9	1.30	1.71
D02V1 bottom		-1.14	-1.35
NLC@OHO	2.9	5.7	5.7

- The β_v at the D06V1 is large, and the aperture is narrow. •
- The β_v at the NLC is small, and the aperture is wide. \bullet
- \rightarrow We could dramatically decrease the $\Sigma \beta_y k_y$ if we can replace D06V1 with NLC.

T. Ishibashi, IAS Program on HEP 2022

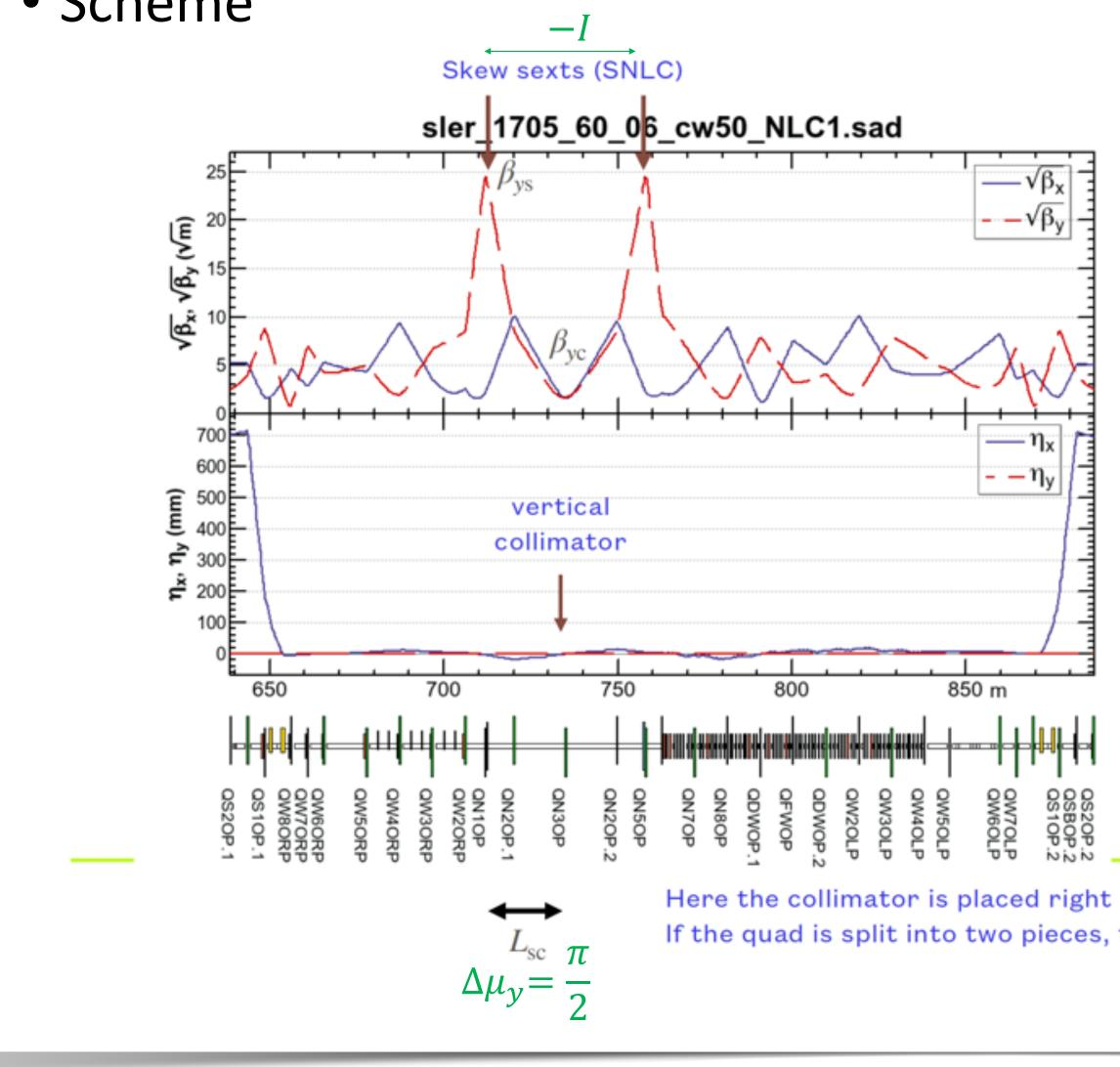
Collimator setting (half-aperture) during physics run in 2021b (βy*=1 mm)





Plan – Non-linear collimator at LER OHO section





T. Ishibashi, IAS Program on HEP 2022

[K. Oide]

Requirements for the NLC optics:

• Large $\beta_y = \beta_{ys}$ at the (skew) sextupole.

 $\begin{array}{lll} - \beta_y &= & \beta_{yc} & \text{at the collimator:} \\ & \sqrt{\beta_{yc}\beta_{ys}} \approx 1.7 \times L_{sc} \end{array}$

- A (skew) sextupole pair connected by a -I transformation.
- No dispersion at the sextupoles and the collimator.
- ≈ 0.25 vertical phase advance between the sexts and the IP.

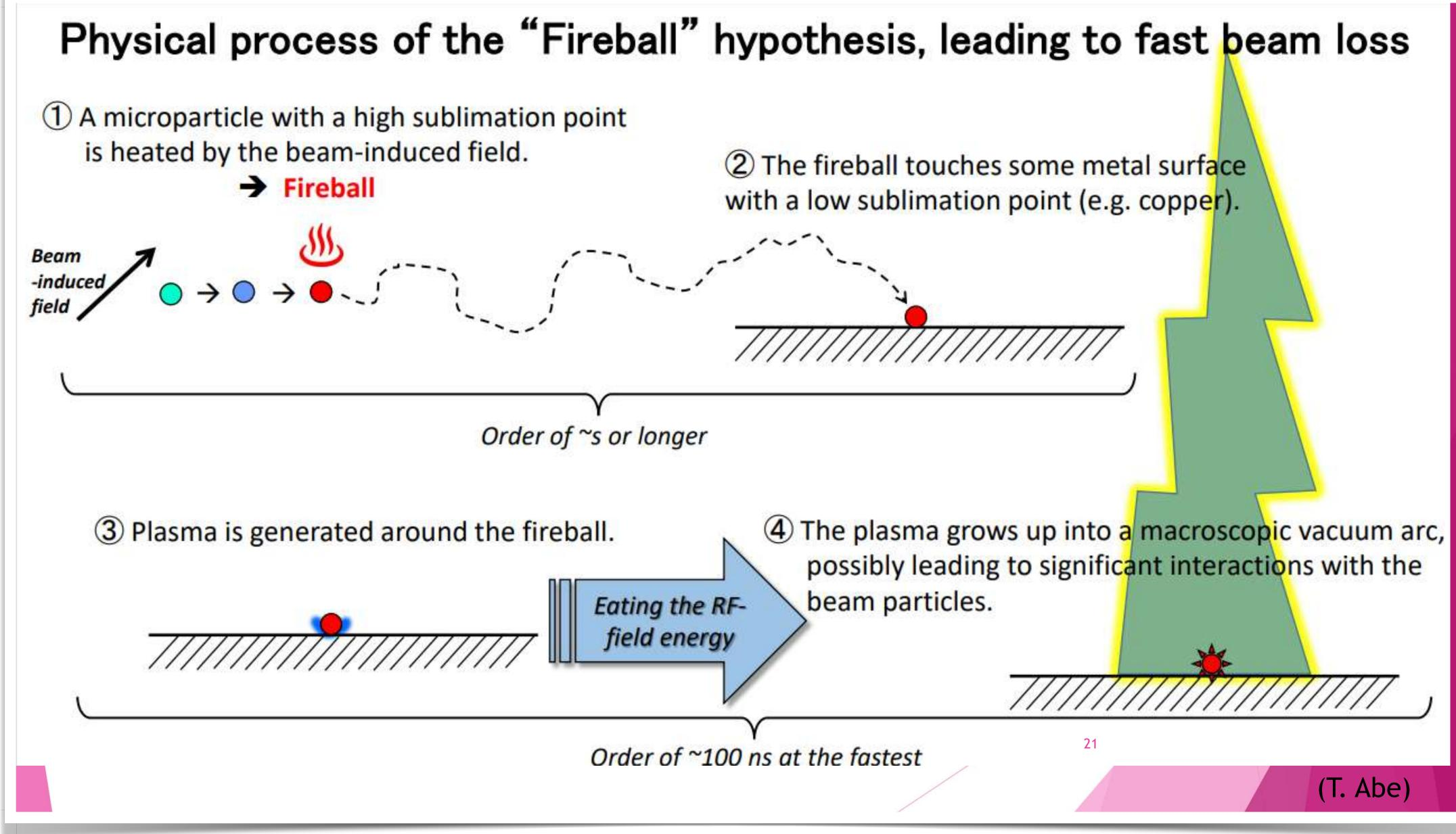
Five sections of wigglers are removed!

Here the collimator is placed right before the center quad (QN3OP). If the quad is split into two pieces, the collimator can be placed in the middle of them. June 17, 2021 K. Oide





Fireball Hypothesis



T. Abe

B2GM, June 5th 2023, T. Kobayashi

